

Cowen

Valeria Ricciotti

Head of Investor Relations & Credit Rating Agencies





Agenda

- > Key messages
- > 9M 2020 Results
- > Sector Results
- > Appendix

Chief Executive Officer

Chief Financial Officer



Key messages

Well positioned, resilient business reacting effectively to changing market dynamics

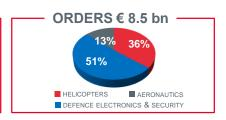
- Successfully and effectively responding to short term challenges with business performing well in the current macro environment
- Very good performance in military / governmental business and Customer Support & Training, offsetting softness on the civil side
- Proven ability to capture opportunities in growing military / governmental markets and international programmes
- Significant backlog providing resiliency and visibility
- Productivity is continuing to increase and order intake is showing positive signs
- Strong confidence in our core business fundamentals and well positioned for the medium-long term



Demonstrating resilience in extreme market conditions

COMMERCIALLY STRONG

- Inevitable civil slowdown offset by continued military / governmental performance
- Strong support from domestic customers (i.e Helicopters up ca. 41% YoY)
- Resilient customer support and training



SOLID RESULTS







HIGHER PRODUCTIVITY





INCREASINGLY AGILE

STRONG LIQUIDITY AND FINANCIAL FLEXIBILITY

- System promptly reacting / operational machine responding to new environment
- Rightsized our businesses for demand (i.e. Helicopters in the UK and ATR)
- Re-oriented commercial effort leveraging key pockets of demand

FOCF heavily weighted towards Q4

No need for additional liquidity

- No need to raise equity
- No refinancing needs until 2022



Strong confidence in core business fundamentals and clear path for the future

Our business mix is a real strength

STRONG BACKLOG

BACKLOG € 35 bn 29% 35% 36% ■ HELICOPTERS ■ AERONAUTICS ■ DEFENCE ELECTRONICS & SECURITY

well diversified across businesses and markets

USA

730.1

785.0

+7.5%

POLAND

11.9

12.0

+0.8%

FRANCE

49.6

50.2

+1.2%

> with very good visibility of 2.5 years

+0.3%

LEVERAGING GROWING MILITARY / GOVERNMENTAL MARKETS

\$ bn | ITALY | UK | 2019E | 23.6 | 59.4 | 2020E | 24.9 | 59.6

ΔYoY
* Source: NATO

STRONG
RELATIONSHIPS WITH
DOMESTIC CUSTOMERS

ANCHORED IN KEY INTERNATIONAL PROGRAMMES

HIGH QUALITY
PRODUCTS AND
SERVICES

Strategically relevant In Italy, in the UK and in the US

+5.5%

- Leonardo DRS fully aligned with DoD priorities
- Running and future, leveraging our presence on both Platforms & Systems
 - > Eurofighter opportunities in OE and systems upgrades (i.e. radar)
 - > NH90 > EuroMale > Tempest programme
- Strong set of export opportunities identified
- Leadership position in key market segments
- Continued technological innovation leveraging core competences driving business opportunities
 - Growing customer support, service and training activities

NATO TOTAL

1,031.5

1,092.5

+5.9%



Agenda

- > Key messages
- > 9M 2020 Results
- > Sector Results
- > Appendix

Chief Executive Officer

Chief Financial Officer



9M 2020 highlights

Resilient top line performance with EBITA steadily recovering QoQ. FOCF reflecting usual seasonality and some pressure from COVID-19

- Commercially strong performance through 9M2020 despite COVID-19, domestic order intake balancing lower exports
- Top line on track and stable
 - Order intake of € 8.5 bn, flat YoY
 - Revenues at € 9 bn, flat YoY
- Strong domestic order intake balancing lower exports
- EBITA at € 497 mln, down 28% YoY, steadily recovering QoQ, affected by JVs contribution
- FOCF at € -2.6 bn, reflecting usual seasonality and postponements of cash-ins due to COVID-19, with higher working capital cash absorption



Order Intake

Commercially strong, reflecting continued strength of domestic military / governmental business

	€ mln	∆ % YoY
9M2019A	8,579	
HELICOPTERS	3,154	+41.2%
ELECTRONICS EUROPE*	2,246	-15.6%
LEONARDO DRS*	2,262	+12.8%
AIRCRAFT**	772	-49.2%
AEROSTRUCTURES**	449	-16.1%
ELIMINATIONS & OTHER	-315	
9M2020A***	8,510	-0.8%

^{*} Excluding € 9 mln of Defence Electronics & Security eliminations

^{**} Excluding € 49 mln of Aeronautics eliminations

^{***} Including ca. € 63 mln of positive forex



Revenues

Solid performance across the Group, EFA Kuwait ramping up and Leonardo DRS continuing to grow

	€ mln	∆ % YoY
9M2019A	9,134	
HELICOPTERS	2,642	-3.4%
ELECTRONICS EUROPE*	2,731	-0.3%
LEONARDO DRS*	1,719	+6.4%
AIRCRAFT**	1,704	+13.4%
AEROSTRUCTURES**	630	-25.5%
ELIMINATIONS & OTHER	-320	
9M2020A***	9,025	-1.2%

^{*} Excluding € 32 mln of Defence Electronics & Security eliminations

^{**} Excluding € 49 mln of Aeronautics eliminations

^{***} Including ca. € 47 mln of positive forex



EBITA and Profitability

Improving operationally quarter by quarter, despite negative contribution from JVs and COVID-19

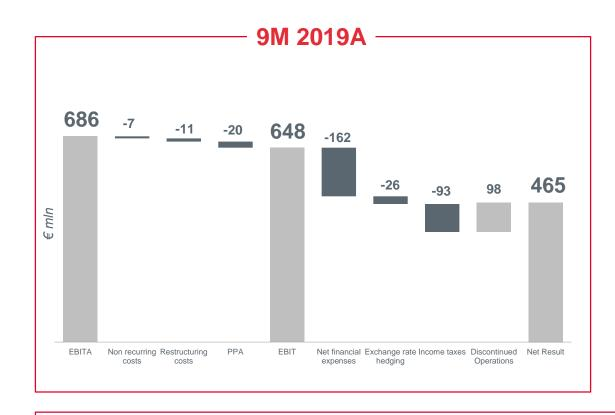
	€ mIn (RoS)	RoS	Δ % YoY
9M2019A	686	7.5%	
HELICOPTERS	219	8.3%	-18.9%
ELECTRONICS EUROPE	216	7.9%	-9.6%
LEONARDO DRS	101	5.9%	-1.9%
AIRCRAFT	204	12.0%	+8.5%
AEROSTRUCTURES	-47	-7.5%	-74.1%
ATR	-62	n.a.	n.m.
SPACE	-1	n.a.	-104.3%
CORPORATE & OTHER	-133		-16.7%
9M2020A*	497	5.5%	-27.6%

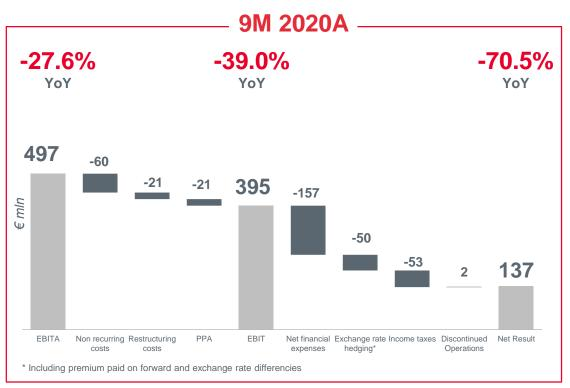
^{*} Including ca. € 1 mln of positive forex

彩

From EBITA to Net Result

Net Result affected by EBITA performance and higher financial expenses associated with FX hedging



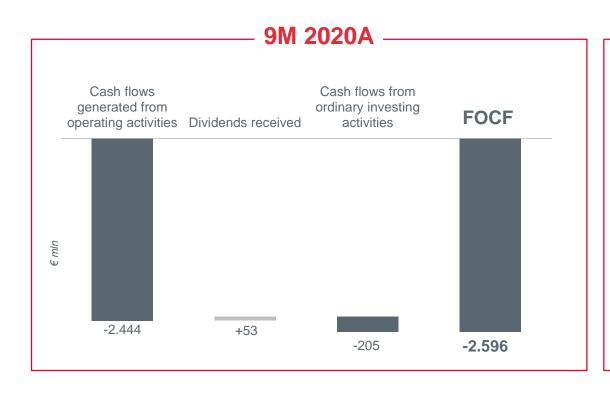


- EBIT down 39% due to EBITA decrease and COVID-19 extra costs
- Net Result mainly affected by EBITA performance and by slightly higher financial expenses associated with exchange rate hedging
- 9M19 Net Result benefitted from the release of the risk provision set against guarantees given upon disposal of transportation business of AnsaldoBreda



Free Operating Cash Flow

Usual seasonality amplified by higher working capital as expected



- FOCF at € -2.6 bn reflecting
 - Usual seasonality
 - COVID-19 driving higher cash absorption from working capital increase associated with
 - finalisation of programme milestones on specific military/governmental contracts shifted towards the right
 - inventory build up associated with delayed civil deliveries

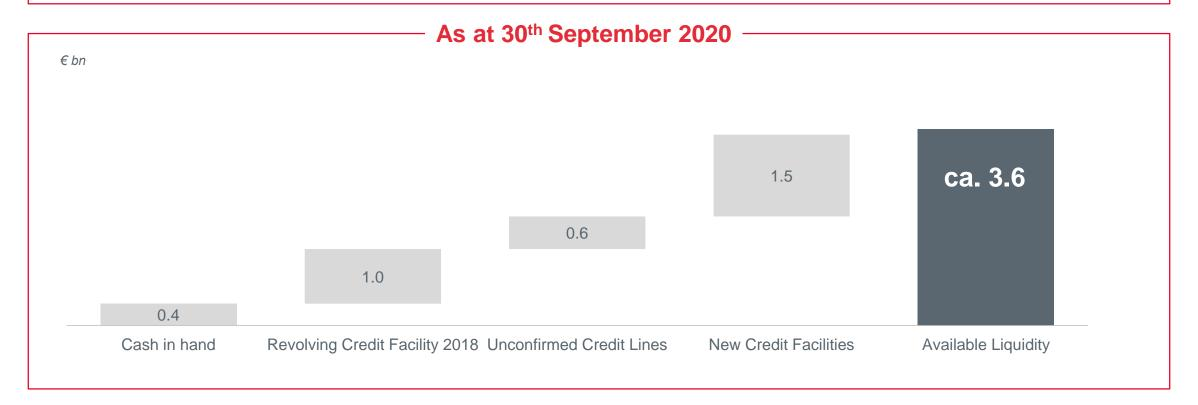
detailed action plan in place addressing unwinding of working capital of every single programme



Strong liquidity position at ca. € 3.6 bn

Leonardo can leverage multiple sources of liquidity to meet financing needs, even in stress case scenarios

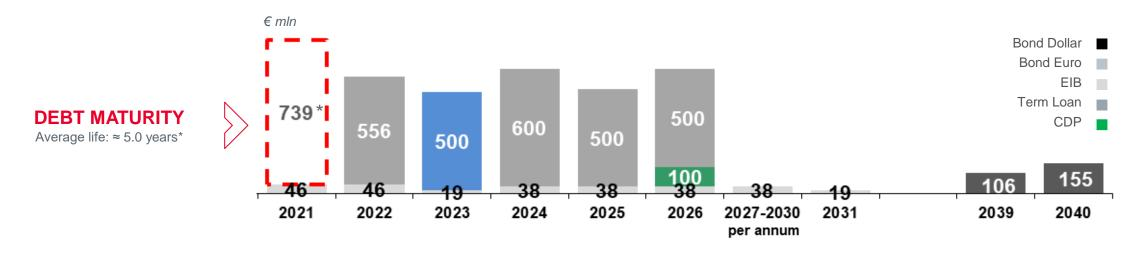
- 30 September cash balance of ca. € 0.4 bn
- Available Credit lines worth € 3.1 bn (confirmed and unconfirmed)
- Bank Bonding lines of € 10.7 bn out of which aproximately € 3.7 bn available to support Leonardo's commercial activity





Balanced debt maturity profile

No refinancing needs until 2022



	As of today	Before last review	Date of review
Moody's	Ba1 / Stable Outlook	Ba1 / Positive Outlook	October 2018
S&P	BB+ / Stable Outlook	BB+ / Positive Outlook	April 2020
Fitch	BBB- / Negative Outlook	BBB- / Stable Outlook	May 2020

^{*} Excluding the bond expiring in January 2021, refinanced in July 2020 through issuance of € 500 mln 2026 bond



2020 Guidance

FY2020 GUIDANCE PROVIDED AT 1H RESULTS -

		FY2020 Guidance
New Orders	(€ bn)	12.5 – 13.5
Revenues	(€ bn)	13.2 – 14.0
EBITA	(€ mln)	900 – 950
FOCF	(€ mln)	heading to neutral
Group Net Debt	(€ bn)	ca. 3.3*

^{*} Including \in 0.1 bn higher IFRS16 effect, Kopter acquisition (ca. \in 0.2 bn) and dividend payment

2020 forex assumptions: € / USD = 1.15 and € / GBP = 0.88

PROGRESS TOWARDS FY2020 GUIDANCE**

- Progressing well on Orders anchored on ongoing commercial campaigns
- Revenues supported by delivery of Backlog and advancement on milestones
- EBITA supported by productivity improvement and military and governmental activities across the Group
- Actions in place to control costs delivering expected results and helping offset JVs and civil performance
- Fully focused on FOCF generation
- Detailed action plan to deliver cash-ins on every single programme, reflecting exceptionally high concentration of activities in the last 2 months of the year and the current level of COVID-19 related restrictions

^{**} In absence of further worsening of the pandemic and consequent additional restrictions which may compromise operations



Strong business fundamentals to leverage on in the medium-long term

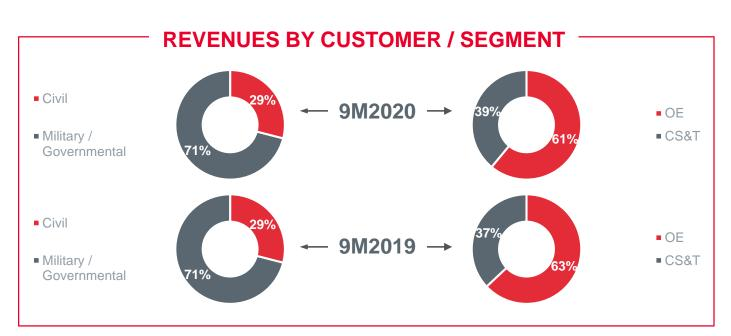
- Strong backlog of € 35 bn
- Sound business mix
- Growing military / governmental and security markets
- Strong relationships with domestic customers
- Anchored in key international programmes
- Innovation leveraging competences and products to enlarge business opportunities
- Leadership position in key segments of Helicopters, Defence Electronics and Aircrafts, well recognised in export markets

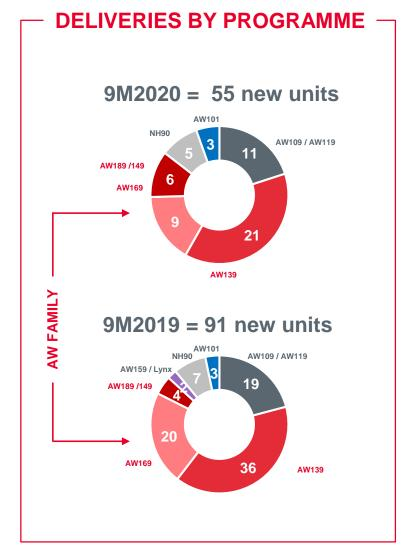
SECTOR RESULTS



Helicopters

€ mln		3Q 2020	% Change	9M2019	9M2020	% Change	FY 2019
Orders	527	628	+19.2%	2,234	3,154	+41.2%	4,641
Revenues	841	949	+12.8%	2,736	2,642	-3.4 %	4,025
EBITA	70	80	+14.3%	270	219	-18.9%	431
RoS	+8.3%	+8.4%	+0.1 p.p.	+9.9%	+8.3%	-1.6 p.p.	+10.7%







Defence Electronics & Security

ELECTRONICS – EU

€ mln	3Q 2019	3Q 2020	% Change
Orders	652	826	+26.7%
Revenues	867	919	+6.0%
EBITA	67	134	+100.0%
RoS	+7.7%	+14.6%	+6.9 p.p.

9M2019	9M2020	% Change	FY 201
2,660	2,246	-15.6%	4,444
2,738	2,731	-0.3%	4,289
239	216	-9.6%	427
+8.7%	+7.9%	-0.8 p.p.	+10.0%

LEONARDO DRS

\$ mi	3Q 2019	3Q 2020	% Change
Orders	676	951	+40.7%
Revenues	687	713	+3.8%
EBITA	53	44	-17.0%
RoS	+7.7%	+6.2%	-1.5 p.p.

9M2019	9M2020	% Change	FY 2019
2,253	2,543	+12.9%	2,923
1,816	1,932	+6.4%	2,729
116	114	-2.0%	208
+6.4%	+5.9%	-0.5 p.p.	+7.6%

Avg. exchange rate €/\$ @ 1.12412 in 9M2020 Avg. exchange rate €/\$ @ 1.12371 in 9M2019



Aeronautics

AIRCRAFT

€ mln	3Q 2019	3Q 2020	% Change
Orders	534	103	-80.7%
Revenues	641	630	-1.7%
EBITA	58	82	+41.4%
RoS	+9.0%	+13.0%	+4.0 p.p.

9M2019	9M2020	% Change
1,521	772	-49.2%
1,502	1,704	+13.4%
188	204	+8.5%
+12.5%	+12.0%	-0.5 p.p.

FY 2019
1,904
2,329
320
+13.7%

AEROSTRUCTURES

€ mln	3Q 2019	3Q 2020	% Change
Orders	162	106	-34.6%
Revenues	289	157	-45.7%
EBITA	-19	-35	-84.2%
RoS	-6.6%	-22.2%	-15.6 p.p.
7100	0.070	22.2/0	10.0 β.β.

9M2019	9M2020	% Change
535	449	-16.1%
846	630	-25.5%
-27	-47	-74.1%
-3.2%	-7.5%	-4.3 p.p.

FY 2019
948
1,125
-11
-1.0%

ATR

€ mln	3Q 2019	3Q 2020	% Change
EBITA	5	-28	-660%

9M2019	9M2020	% Change	FY
4	-62	-1,650%	Ę

FY 2019	
53	



Space

	€ mIn		3Q 2020	% Change	9M2019	9M2020	% Change	FY 2019	
EBITA		10	9	-10.0%	23	-1	-104.3%	39	

APPENDIX



3Q/9M 2020 Results

Group Performance

€ mln		3Q 2020	% Change	9M2019	9M2020	% Change	FY 20
New Orders	2,434	2,406	-1.2%	8,579	8,510	-0.8%	14,1
Backlog				35,672	34,980	-1.9%	36,5
Revenues	3,172	3,147	-0.8%	9,134	9,025	-1.2%	13,7
EBITA	199	205	+3.0%	686	497	-27.6%	1,25
RoS	+6.3%	+6.5%	+0.2 p.p.	+7.5%	+5.5%	-2.0 p.p.	+9.1
EBIT	186	168	-9.7%	648	395	-39.0%	1,1
EBIT Margin	+5.9%	+5.3%	-0.6 p.p.	+7.1%	+4.4%	-2.7 p.p	+8.4
Net result before extraordinary transactions	115	76	-33.9%	367	135	-63.2%	72
Net result	116	77	-33.6%	465	137	-70.5%	82
EPS (€ cents)	0.202	0.134	-33.7%	0.809	0.237	-70.7%	1.42
FOCF	-167	-707	-323.4%	-1,217	-2,596	-113.3%	24
Group Net Debt	4,301	5,884	+36.8%	4,301	5,884	+36.8%	2,84
Headcount				49,234	49,973	+1.5%	49,5

Free Operating Cash-Flow (FOCF): is the sum of the cash flows generated by (used in) operating activities (which includes interests and income taxes paid) and the cash flows generated by (used in) ordinary investment activity (property, plant and equipment and intangible assets) and dividends received



Covenant FY2019

	FY2019A Post IFRS 16
EBITDA*	€ 1,743 mln
Net Interest	- € 182 mln
EBITDA / Net Interest	9.6
THRESHOLD	> 3.25

FY2019A Post IFRS 16
€ 2,847 mln
- € 451 mln
- € 651 mln
€ 1,745 mln
€ 1,743 mln
1.0
< 3.75

^{*} EBITDA net of depreciation of rights of use



SAFE HARBOR STATEMENT

NOTE: Some of the statements included in this document are not historical facts but rather statements of future expectations, also related to future economic and financial performance, to be considered forward-looking statements. These forward-looking statements are based on Company's views and assumptions as of the date of the statements and involve known and unknown risks and uncertainties that could cause actual results, performance or events to differ materially from those expressed or implied in such statements. Given these uncertainties, you should not rely on forward-looking statements.

The following factors could affect our forward-looking statements: the ability to obtain or the timing of obtaining future government awards; the availability of government funding and customer requirements both domestically and internationally; changes in government or customer priorities due to programme reviews or revisions to strategic objectives (including changes in priorities to respond to terrorist threats or to improve homeland security); difficulties in developing and producing operationally advanced technology systems; the competitive environment; economic business and political conditions domestically and internationally; programme performance and the timing of contract payments; the timing and customer acceptance of product deliveries and launches; our ability to achieve or realise savings for our customers or ourselves through our global cost-cutting programme and other financial management programmes; and the outcome of contingencies (including completion of any acquisitions and divestitures, litigation and environmental remediation efforts).

These are only some of the numerous factors that may affect the forward-looking statements contained in this document.

The Company undertakes no obligation to revise or update forward-looking statements as a result of new information since these statements may no longer be accurate or timely.



Contacts

Valeria Ricciotti

Head of Investor Relations and Credit Rating Agencies

+39 06 32473.697

valeria.ricciotti@leonardocompany.com

Leonardo Investor Relations and Credit Rating Agencies

+39 06 32473.512

ir@leonardocompany.com













ow Jones ustainability Indices

leonardocompany.com