

# FY 2022 Results – A Stronger Leonardo

Rome

10th March 2023



Electronics



Helicopters



Aircraft



Cyber & Security



Space



Unmanned Systems



Aerostructures

# **Agenda**

- Key messages
- Industrial review
- Financial review
- Medium-long term outlook
- Q&A
- Sector results
- Appendix

#### Alessandro Profumo, Chief Executive Officer

Lucio Valerio Cioffi, General Manager

Alessandra Genco, Chief Financial Officer

Alessandro Profumo, Chief Executive Officer



# FY2022: a year of solid execution and commercial success

#### **DELIVERING ON PROMISES**



# ACCELERATING COMMERCIAL MOMENTUM



IMPROVED FINANCIAL PERFORMANCE; STEPPING UP FOCF



- Meeting or exceeding Guidance
- Continuing to deliver and making the Group stronger, more resilient, sustainable
- Set up to capture best growth opportunities
- Growing order book across all divisions at € 17.3 bn (+21.0%\* YoY), well above guidance even without the €1.4bn AW149 Poland order
- Book-to-bill at 1.2x
- Revenues: € 14.7 bn, + 4.7%\* YoY
- EBITA: € 1.2 bn, + 14.9%\* YoY vs FY21 restated\*\*
- RoS: 8.3%, +0.8 p.p. vs FY21 restated\*\*
- FOCF: € 539m, more than doubling FY21
- Full redemption of 2039 and 2040 bonds and early repayment of term loan
- Confirming € 3 bn FOCF generation over 2021-2025
- Proposed dividend of € 0.14 p.s.
- Committed to SBTI
- Strengthening decarbonisation plan (-15% Scope 1+2 CO<sub>2</sub> emissions vs 2021)
- Achieving results in diversity and inclusion (19% of female managers on total managers vs 15% in 2017)
- Demonstrating our commitment to sustainable finance (55% of sources of funding linked to ESG)

<sup>\*\*</sup>Restatement to include covid costs within EBITA as previously accounted below the line





<sup>\*</sup> Adjusted perimeter to exclude the contribution of Global Enterprise Solutions (August-December 2021)

# A Stronger Leonardo: Successful Delivery of 2018-2022 Industrial Plan

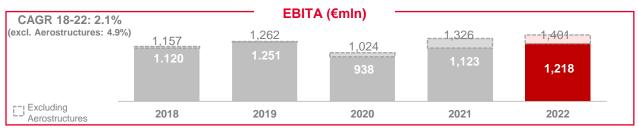
Delivering results in line or exceeding yearly Guidance

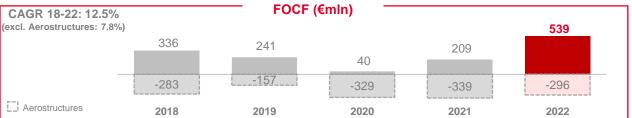
Emerging stronger commercially and financially with a more resilient and sustainable business model

Successfully navigating a period of unprecedented global challenges









<sup>\*€3</sup> bn NH90 Qatar



<sup>\*\* €1.4</sup>bn AW149 Poland

# Significant progress delivering against our roadmap towards the future



#### STRENGTHEN OUR CORE

Reinforce the core business and core activities



- Continued momentum in International cooperation programmes e.g. GCAP
- Acquisition of 25.1% stake in HENSOLDT
- > Leonardo DRS & RADA merger
- Acquisition of KOPTER



#### TRANFORM TO GROW

Leveraging digitalisation to capture new opportunities



- > Leonardo Production System Programme
- Aerostructures recovery plan confirming
   target to breakeven by end-2025
  - Re-skilling and upskilling of 3,100+
     colleagues
- Focused on supply chain



#### **MASTER THE NEW**

Create advanced technological solutions to drive innovation

Innovate and create new technologies and new high-tech markets

- Leonardo Labs at the core of innovative R&D technologies
- > DAVINCI-1 HPC unique edge
- Enabling capabilities in Digital Twin, Big Data,
   Cloud and Al



### **Core business growing stronger**

#### **Helicopters and Aircraft**



#### Helicopters

2022 Backlog € 13.6bn

2018-2022 Revenues\*: +4.5%

2018-2022 EBITA\*: +4.0%



- Continued strong commercial momentum; € 6 bn of new orders in 2022
- Global market leading product portfolio
- Defence/governmental, customer support & training core strengths, accelerated recovery in civil
- Continue to invest to capture future opportunities



#### **Aircraft**

2022 Backlog € 8.6bn

2018-2022 Revenues\*: +12.4%

2018-2022 EBITA\*: +12.2%



- Strong performance, programme delivery and best in class profitability
- Partner in world class international cooperation programmes, e.g. next-gen GCAP
- A strong order book, product portfolio and significant contribution from customer support & training, providing good visibility for future performance



### **Core business growing stronger**

#### **Electronics and Leonardo DRS**



#### **Electronics**

2022 Backlog € 12.4 bn

2018-2022 Revenues\*: +4.1%

2018-2022 EBITA\*: +9.0%

- Technology leadership in key focus areas i.e. sensors, radars, electro-optical and combat management systems driving solid revenue and profitability growth
- Strategic presence across Air, Land and Sea, maximizing market opportunity
- Well positioned to capture upgrading and restocking demand from customers
- Exciting partnership with Hensoldt



#### **Leonardo DRS**

2022 Backlog € 2.7 bn

2018-2022 Revenues\*: +6.6%

2018-2022 EBITA\*: +18.5%

- Successful business transformation and portfolio restructuring
- World class supplier of advanced sensing & computing solutions & integrated mission systems
- Positioned on key DoD priority programmes
- Combination with RADA strengthening market position

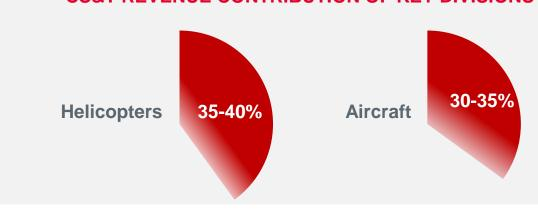
\*

\* CAGR

# Customer, Support & Training providing resiliency, solid revenue stream & long-term visibility

~ 4,000 Helicopters flying > 1,000 Aircrafts flying ca. 10 years **Electronics useful life of equipment** 

~48,000 hours of training through flight simulators



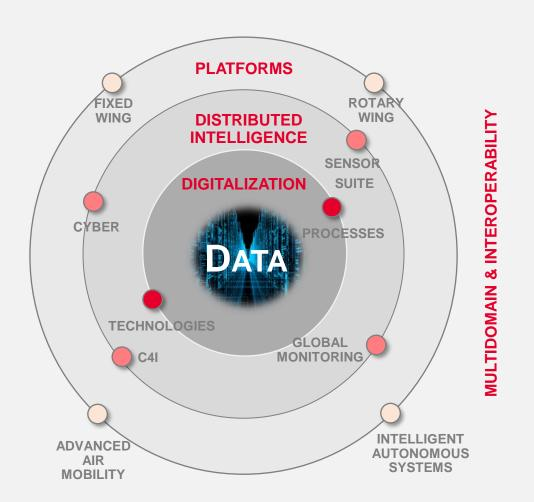
Over 13,000 helicopter and aircraft pilots and operators trained

Ranked #1 in ProPilot's Aftersales Service Quality Ranking (since 2018)

Net cash present value embedded in customer support of existing fleet for next 30 years equal to ca. € 5.5 bn

参

## Interoperability and strategic presence across all domains





Strategic presence as leader across Helicopters, Simulation & Training and EU Defence Electronics
Key player in European Cooperation Programmes, Safety and Security partner for Institutions



Strong and unique portfolio to address multidomain solutions



Synergies in R&D and product innovation capabilities



Challenging traditional business models with digitalisation capabilities



Driver of innovation and development in a digital and sustainable way



© 2022 Leonardo - Società per azioni FY 2022 Results

## **Important progress towards ESG milestones in 2022**

Progress on environment and climate change



- -15% CO<sub>2</sub> Scope 1 & 2 emissions\*\* vs 2021
- -7% intensity\* of energy consumption vs 2021
- -4% intensity\* of waste produced vs 2021
- -13% intensity\* of water withdrawals vs 2021



Progress on social impact and people



- >4,900 **new hires** 
  - 24% women, 59% hold a STEM qualification,44% under 30
- 22% women hires with STEM degree on total hires with STEM degree
- 19% of female managers on total managers

Commitment to sustainable finance



- >50% of investments SDG-aligned
- 55% of financial sources ESG linked



- Leadership band of CDP Climate Change
- Confirmed in the Bloomberg gender equality index
- A rating from MSCI
- Highest score in Transparency International's assessment



<sup>\*</sup> On revenues \*\* Market-based



Recognition by thirdparties

# **Agenda**

- Key messages
- Industrial review
- Financial review
- Medium-long term outlook
- Q&A
- Sector results
- Appendix

Alessandro Profumo, Chief Executive Officer

Lucio Valerio Cioffi, General Manager

Alessandra Genco, Chief Financial Officer

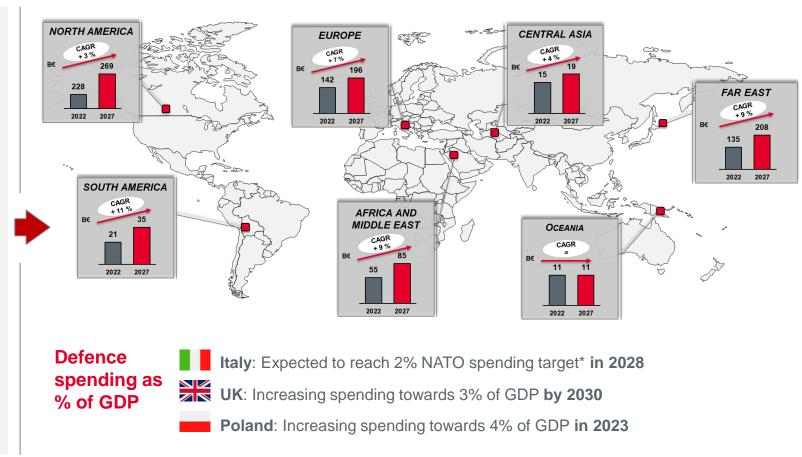
Alessandro Profumo, Chief Executive Officer



# Strong fundamental drivers of commercial outlook over medium term

#### Positive market outlook in our core defence markets

- A,D&S market CAGR over the next 5 years: ca.
   6%
- A,D&S annual average market value: ca. €800
   bln
  - Leonardo's addressable market: ca 15% of the global A,D&S market

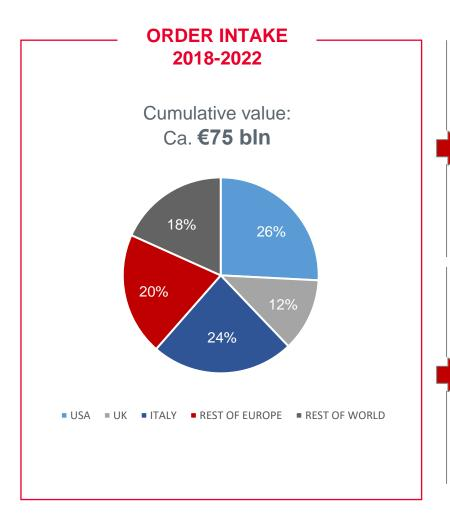


\* In 2006, NATO Defence Ministers agreed to commit a minimum of 2% of their Gross Domestic Product (GDP) to defence spending to continue to ensure the Alliance's military readiness.

米

# Positive order intake momentum providing long-term visibility

### Well positioned to capture future opportunities



#### LEVERAGING ON GROUP STRENGTHS

- Strong position in key domestic markets
- Enhanced strength across international export markets
- Partner on large, long-term international programmes
- Unique ability to combine interoperable and multidomain capabilities across the group

#### **OPPORTUNITIES ACROSS THE BUSINESSES**

- **Opportunities in** 
  - Short-term Helicopters pipeline
  - Proprietary Aircraft programmes (incl. Trainers)
  - International programmes
  - EFA follow-on activity in the pipeline for Aircraft, Electronics and Customer Support offering
- **Italian National Recovery Fund** 
  - Cloud digitization (National strategic hub)
  - Global Monitoring (Critical infrastructures, environmental, ..)

2022-2026 **OUTLOOK IMPROVED** 

**Cumulative value** Ca. € 90 bln

(prev. ca. € 80 bln)



FY 2022 Results © 2022 Leonardo - Società per azioni

### Well positioned to capture opportunities in Global Monitoring Our strengths



Expertise in **control room** creation and
management, both in
civil and defence
markets

Secure-by-design solutions and predictive analysis-based integration of data from several sources Computing and storage platform (e.g., predictive analysis, big data analytics, machine learning) **Modular solutions** 

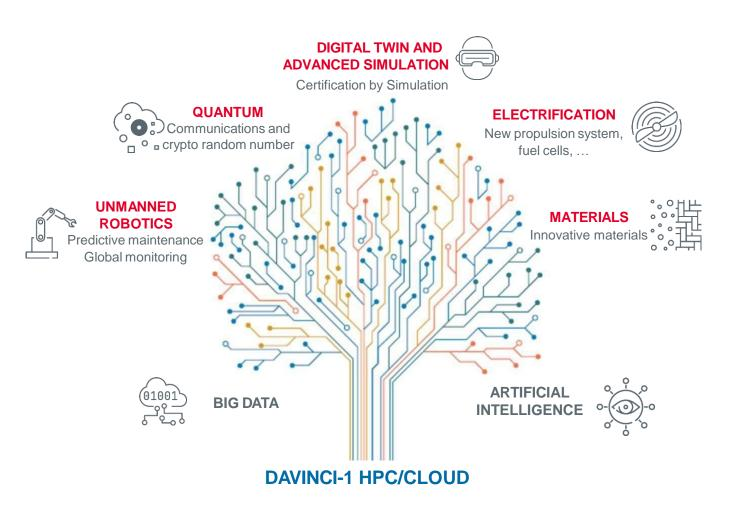
Integrating data and systems from third parties (e.g., Smart Road, Road Asset Management)



© 2022 Leonardo - Società per azioni FY 2022 Results


### Innovation is the key for our future

Group capabilities and technological innovation to drive long-term growing commercial success



#### **DAVINCI-1 HPC IN HELICOPTERS**

- Digital Twin application for predictive maintenance
- Improving flow field accuracy and minimizing experimental needs and computing time
- Reducing development costs and risks



# Innovation is key for our future: Global Combat Air Programme (GCAP)

Groundbreaking 'System of Systems' connecting all domains






# Aerostructures recovery plan on track

Confirming breakeven by end of 2025

#### **PROGRESS SO FAR**

ACTION PLAN



- Reduced headcount by 20%
- Reducing cost through automation and digitalization
- Final phase our investment plan to achieve manufacturing efficiency gains
- Pursuing new opportunities

**AIRBUS** 



Investment in state-of-the-art A220 assembly line complete

**ATR** 

- Clear strategy to strengthen leadership in regional market, providing sustainable and affordable configurations
- New state of the art assembly line reducing production times and assuring higher quality level standard

**BOEING 787** 

- 2022 production rate < 2/m while expected increase in activity to 4-5 shipsets per month in 2023, rising to 10/m within 2025
- Breakeven from fuselage delivery n. 1,406 due to rate profile and pricing per contract

DEFENCE

- Robust and profitable Eurofighter and JSF production
- EuroMALE providing significant industrial impacts in Grottaglie and Foggia plants

AEROSTRUCTURES BREAKEVEN





# **Agenda**

- Key messages
- Industrial review
- Financial review
- Medium-long term outlook
- Q&A
- Sector results
- Appendix

Alessandro Profumo, Chief Executive Officer

Lucio Valerio Cioffi, General Manager

Alessandra Genco, Chief Financial Officer

Alessandro Profumo, Chief Executive Officer



## FY22: Making the Group stronger, resilient and sustainable

### **Delivering above FY22 guidance**

•	Continuing	on	our	track	record	of
	execution					

- Strong growth in new orders with book-to-bill of 1.2x
- Backlog of € 37 bn providing confidence of continued revenue growth momentum
- Acquisition of 25.1% stake in Hensoldt entirely self-funded, while decreasing debt

	2021A <sup>1</sup>	Original 2022 Guidance	Updated 2022 Guidance	2022A	% Δ
ORDERS (€bn)	14.3	ca. 15.0	ca. >16.0	17.3	+21.0%
REVENUES (€bn)	14.1	14.5-15.0	14.4-15.0	14.7 🙆	+4.7%
EBITA (€mln)	1,060	1,180-1,220	1,170-1,220	1,218 🔘	+14.9%
FOCF (€mIn)	209	ca. 500	ca. 500	539 🙆	+186.7%
NET DEBT (€bn)	3.1	ca.3.1 <sup>2</sup>	ca.3.0 <sup>2</sup>	3.02	-3.4%

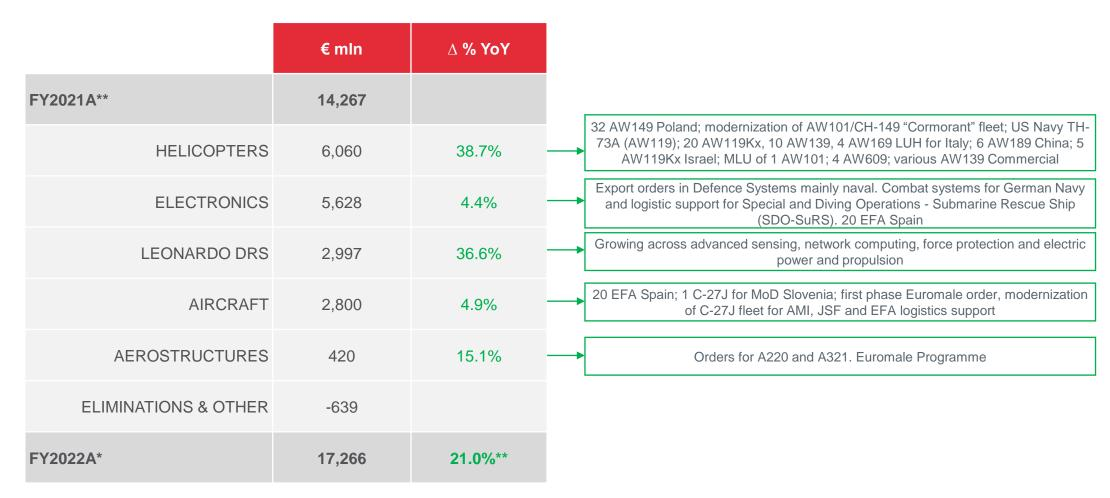
<sup>(2)</sup> Including the acquisition of 25.1% stake in Hensoldt net of divestitures



<sup>(1) 2021</sup> Adjusted perimeter to exclude the contribution of Global Enterprise Solutions

#### **Order Intake**

#### **Continued strong commercial momentum**

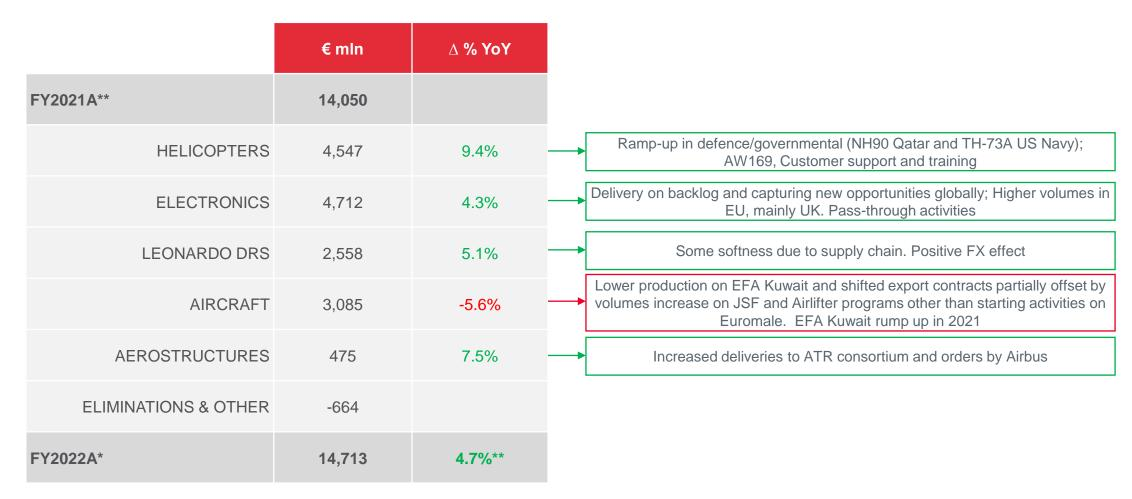


<sup>\*</sup>Including ca. € 404 mln of positive forex

<sup>\*\*</sup> Adjusted perimeter to exclude the contribution of Global Enterprise Solutions (August-December 2021).

#### Revenues

#### Growing top line and continued strong programme delivery



<sup>\*</sup>Including ca. € 351 mln of positive forex

<sup>\*\*</sup> Adjusted perimeter to exclude the contribution of Global Enterprise Solutions (August-December 2021).

# **EBITA and Profitability** Improving Profitability

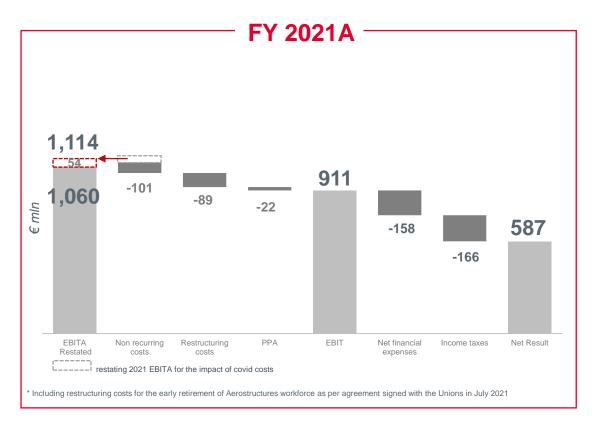
	€ mIn	RoS	∆ % YoY
FY2021A**	1,114	7.6%	
FY2021 Restated	1,060***	7.5%***	
HELICOPTERS	415	9.1%	2.2%
ELECTRONICS	553	11.7%	14.0%
LEONARDO DRS	252	9.8%	15.6%
AIRCRAFT	421	13.6%	-2.4%
AEROSTRUCTURES	-183	-38.5%	9.9%
ATR	-6		75.0%
SPACE	31		-50.0%
CORPORATE & OTHER	-265		-3.9%
FY2022A*	1,218	8.3%	14.9%**

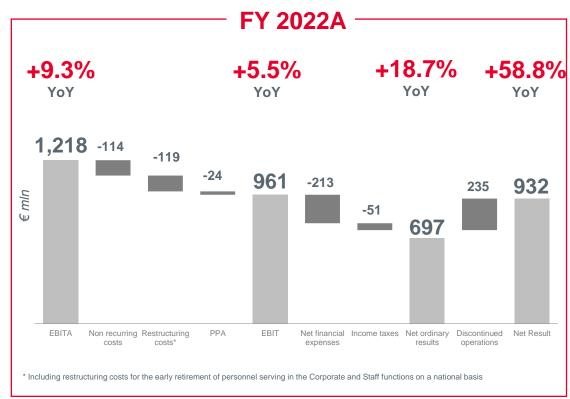


FY 2022 Results

#### From EBITA to Net Result

#### Stronger bottom line thanks to EBITA increase

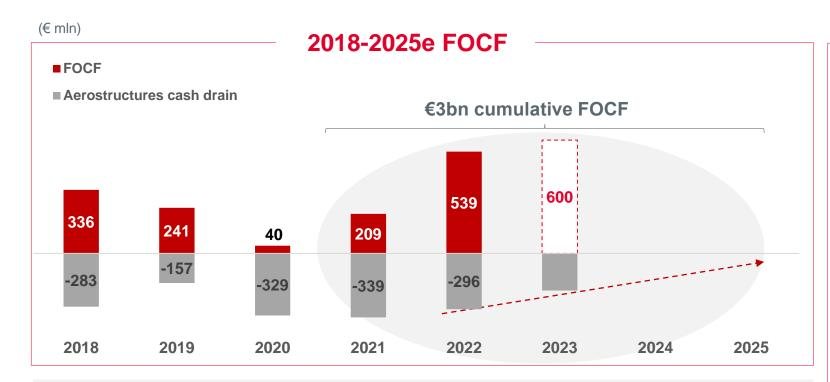




• Net Result benefitting from EBIT increase, with lower impact from income taxes, despite the "make-whole" charges related to bond buy-back by Leonardo US Holding, and the gain from the sale of GES and AAC accounted for in "Discontinued operations"

米

## On track with our commitment to improve cash flow



#### Achieved all targets set on 2022 cash flow generation

ca. 70% cash flow conversion excl. Aerostructures

- **70%**
- Slightly lower cash absorption from Aerostructures vs 2021
- €40mln better vs 2021

ca. 55% Group cash flow conversion

**55%** 

#### Main drivers

- Mid-single digit revenue growth
- High single digit EBITA growth
- Continued cash discipline in core
- Consistent contribution from JVs
- Aerostructures breakeven in 2025

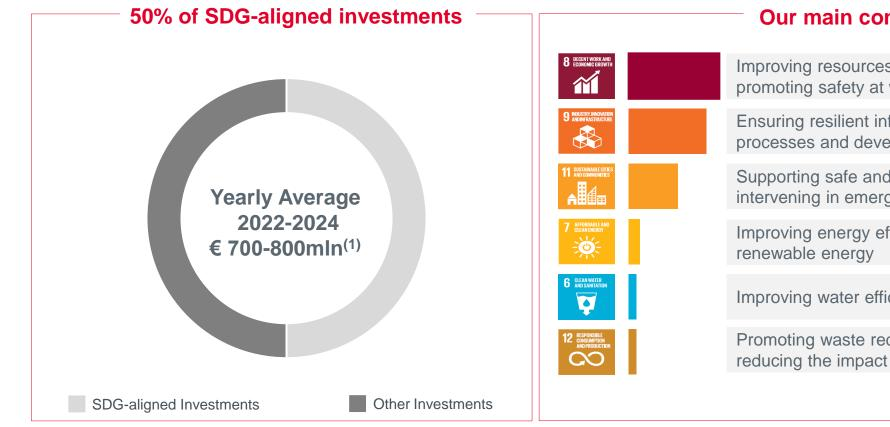


Focus on deleveraging



# Leonardo investments for innovation, growth and sustainability

#### **Strongly aligned to SDG goals**

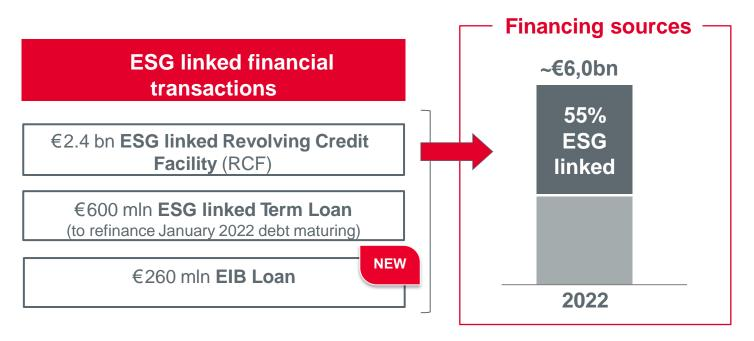




- (1) Including Capitalized R&D, Capex, Tooling and Other Immaterial
- 2) The initiatives mainly impact SDG 9 "Industry, Innovation & Infrastructure" followed by SGD 8 "Decent work and economic growth" and SGD 11 "Sustainable Cities & Communities"

彩

# 55% of Leonardo funding sources now are "ESG linked"



KPIs selected fully aligned with ESG strategy and Long-Term Incentive Plan

Reduction of CO<sub>2</sub> emissions

8 LAVRODIGINITION OF CO<sub>2</sub> emissions

13 CLIMATE CONDINCA

COMPUTING POWER STRUCTURE

13 CLIMATE CONDINCA

COMPUTING POWER STRUCTURE

STEMPLOYMENT OF Women with STEM degree

NEW

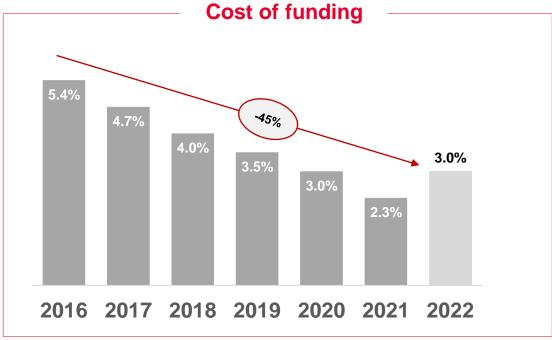
Computing power per capita

26

# Reduced debt by ca. 35% and decreased cost of funding by ca. 45%

#### Focus on deleveraging

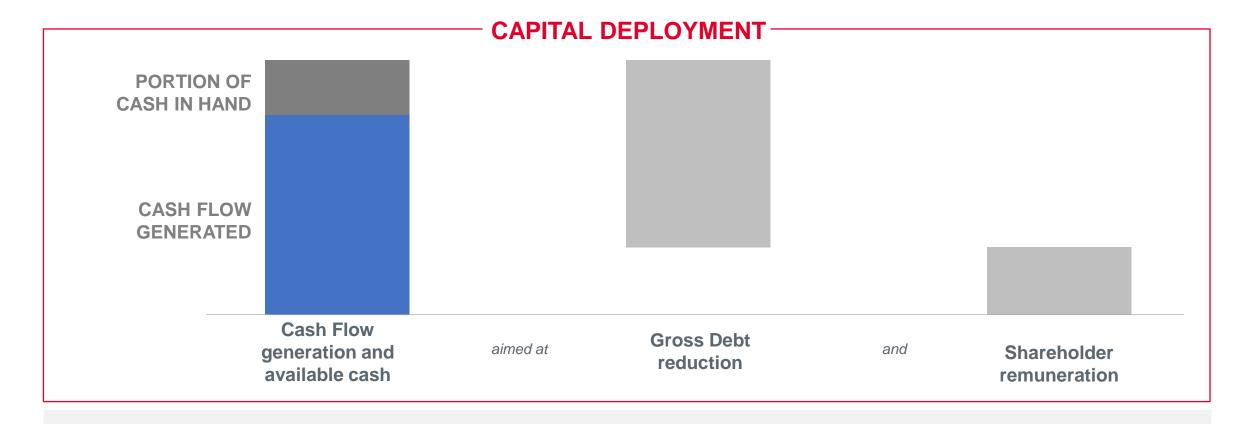




- Important deleveraging achieved in 2022 vs 2016
  - In 2022 full redemption of 2039 and 2040 bonds and early repayment of term loan
- Cost of funding materially reduced from 5.4% to 3.0% in 2022 (70% fixed)
- Debt decreased notwithstanding strategic acquisition and continued investment in competitiveness



# **Capital allocation – Deleveraging is written on the cards**



- Cash flow generation will be devoted to
  - Deleveraging: Priority No. 1
  - Maintaining shareholder returns constant



### 2023 Outlook

		2022A	2023E <sup>1</sup>	
ORDERS (€bn)		17.3	ca.17	
REVENUES (€bn)	~ € T	14.7	15-15.6	
EBITA (€mIn)		1,218	1,260-1,310	ı
FOCF (€mln)	₹ <u>\$</u>	539	ca. 600	
NET DEBT (€bn)		3.0	ca. 2.6 <sup>2</sup>	

- Continued solid commercial momentum, with book-to-bill>1x
- Successfully navigating inflationary pressures
- Continued improvement in FOCF and focus on deleveraging

2023 exchange rate assumptions: € / USD = 1.10 and € / GBP = 0.87

<sup>1)</sup> Based on the current assessment of the effects deriving from the geopolitical situation on the supply chain and the global economy and assuming no additional major deterioration

<sup>2)</sup> Assuming dividend payment od € 0.14 p.s. and new leases for ca 100 mln

# **Agenda**

- Key messages
- Industrial review
- Financial review
- Medium-long term outlook
- Q&A
- Sector results
- Appendix

Alessandro Profumo, Chief Executive Officer

Lucio Valerio Cioffi, General Manager

Alessandra Genco, Chief Financial Officer

Alessandro Profumo, Chief Executive Officer



### **Confidence in the medium-term**

#### Based on strong fundamentals of our businesses

KEY ESG PRIORITIES	2023 – 2027 TARGETS <sup>1</sup>		
SUPPORTING OUR KEY COMMERCIAL AND INDUSTRIAL GOALS		ORDERS	2022-2026 Cumulated ca € 90 bn (€ 80 bn vs previous plan) Book to bill >1
ENABLING SUSTAINABLE GROWTH BY INNOVATION AND TECHNOLOGY		REVENUES	Confirming Mid Single Digit CAGR 2023-2027 Cumulated ca € 85 bn
MEETING AND ANTICIPATING CUSTOMER PRIORITIES	GETS		Confirming High Single Digit CAGR
PARTNERING WITH OUR SUPPLIERS	TARGI	EBITA	RoS growing, at double digit at Plan end
ENHANCING HUMAN CAPITAL AND SKILLS FOR THE FUTURE	ESG	FOCF	Confirming ca. € 3 bn cumulated in 2021-2025 (including Aerostructures)
TRANSPARENCY AND INTEGRITY AT OUR CORE		CASH FLOW CONVERSION	ca. 70% in 2022, excluding Aerostructures ca. 70% by 2025, including Aerostructures
DRIVING CAPITAL ALLOCATION AND LONG-TERM RETURNS		ROIC	ca. 13% in 2025



1) Based on the current assessment of the effects deriving from the geopolitical situation on the supply chain and the global economy and assuming no additional major deterioration

# **Closing remarks**

- Leonardo is stronger, more robust, resilient and sustainable
- Successfully capturing increasing opportunities
- Continued strong commercial activity globally building our backlog
- Top line growth across all defence/governmental sectors
- Robust profitability benefitting from increasing volumes and solid industrial performance
- More solid, structurally increasing cash flow and deleveraging
- Digitalization and supercomputing at the base of technological and product competitiveness
- Confirmed our commitment on ESG for a long-term growth
- Fully committed to create value for all our stakeholders

# **Agenda**

- Key messages
- Industrial review
- Financial review
- Medium-long term outlook
- Q&A
- Sector results
- Appendix

Alessandro Profumo, Chief Executive Officer

Lucio Valerio Cioffi, General Manager

Alessandra Genco, Chief Financial Officer

Alessandro Profumo, Chief Executive Officer



Q&A



# **Agenda**

- Key messages
- Industrial review
- Financial review
- Medium-long term outlook
- Q&A
- Sector results
- Appendix

Alessandro Profumo, Chief Executive Officer

Lucio Valerio Cioffi, General Manager

Alessandra Genco, Chief Financial Officer

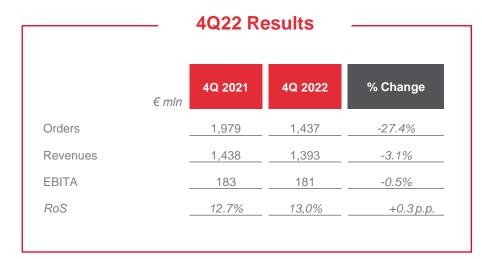
Alessandro Profumo, Chief Executive Officer

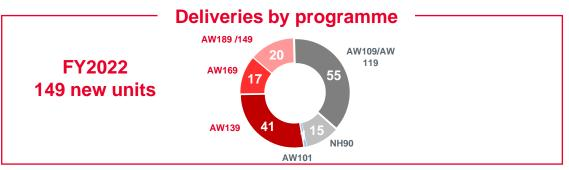


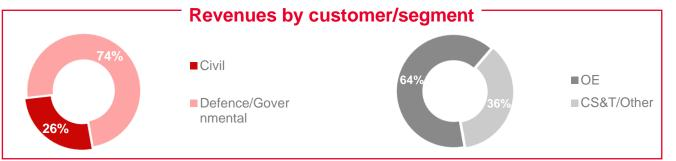
### Helicopters

#### Solid business with accelerated civil recovery









#### **2023** Outlook<sup>(\*)</sup>

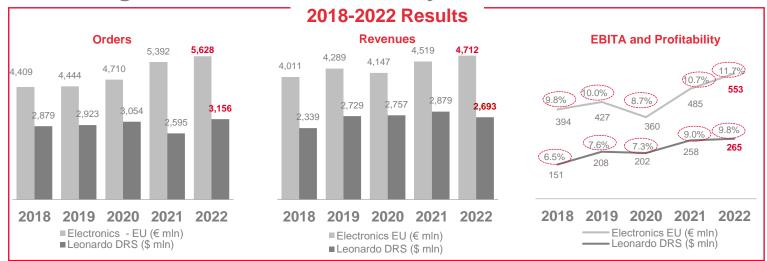
- Strong level of order intake expected both in civil and governmental; confirming increasing revenues and deliveries
- Good level of profitability supported by structured actions to offset inflationary pressure

(\*) Based on the current assessment of the effects deriving from the geopolitical situation on the supply chain and the global economy and assuming no additional major deterioration

彩

## **Electronics**

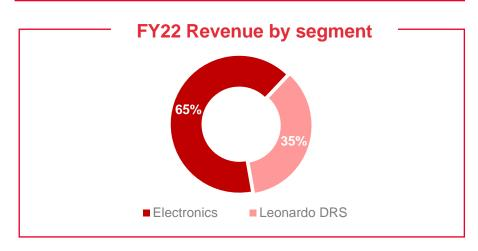
### **Growing Revenues and Profitability**



		4Q22 R		
ELECTRONIC	S - EU			
	€ mln	4Q 2021	4Q 2022	% Change
Orders		1,529	2,134	41.5%
Revenues		1,496	1,562	7.9%
EBITA		203	247	21.7%
RoS	-	13.6%	15.8%	2.2 p.p.
Leonardo DRS	6			
	\$ mln(*)	4Q 2021	4Q 2022	% Change
Orders	_	676	852	26.0%
Revenues		820	820	0.0%
EBITA		85	104	22.4%
RoS		10.4%	12.7%	2.3 p.p.

#### **2023 Outlook**(\*\*)

- Growing volumes and profitability driven by improving execution of backlog and investments
- Market dynamics still reflecting inflationary pressure and supply chain

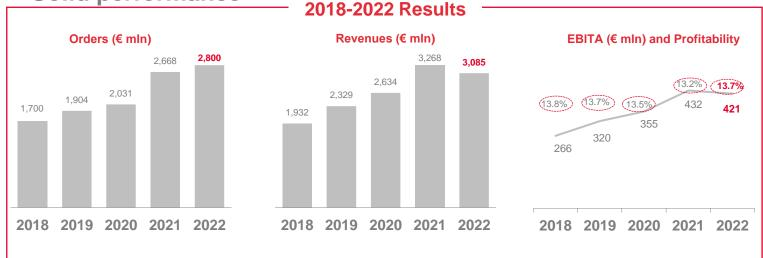


长

<sup>\*</sup> Avg. exchange rate €/\$ @ 1.18 in FY2021; Avg. exchange rate €/\$ @ 1.05 in FY2022

<sup>\*\*</sup> Based on the current assessment of the effects deriving from the geopolitical situation on the supply chain and the global economy and assuming no additional major deterioration

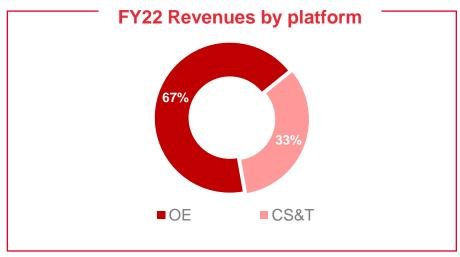
Aircraft
Solid performance





#### 2023 Outlook(\*)

- Growing export market for proprietary platforms
- Confirming strong contribution from Fighter business lines (F-35 and Eurofighter)



<sup>\*</sup> Based on the current assessment of the effects deriving from the geopolitical situation on the supply chain and the global economy and assuming no additional major deterioration

彩

## **Aerostructures and ATR**

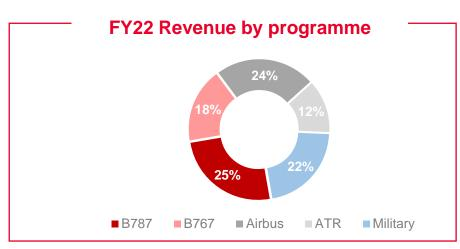
## **Gradual recovery**





#### 2023 Outlook(\*)

- Increasing volume driven by increasing production rate by Airbus and Boeing 787
- Better profitability driven by higher asset utilisation
- GIE-ATR expected increase deliveries

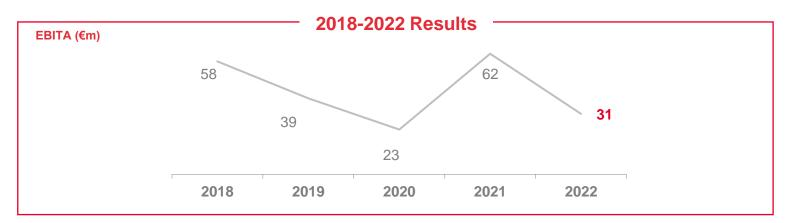


<sup>\*</sup> Based on the current assessment of the effects deriving from the geopolitical situation on the supply chain and the global economy and assuming no additional major deterioration

FY 2022 Results © 2022 Leonardo - Società per azioni

## **Space**

### Recovery of Manufacturing and confirmed solid performance of Satellite services





#### **2023 Outlook**(\*)

- Growing volumes driven by solid and increasing backlog
- Profitability improvement expected in Manufacturing
- Satellite business confirmed strong fundamentals in Europe and Latin America with top line and EBITA increase

終

<sup>\*</sup> Based on the current assessment of the effects deriving from the geopolitical situation on the supply chain and the global economy and assuming no additional major deterioration

# **Agenda**

- Key messages
- Industrial review
- Financial review
- Medium-long term outlook
- Q&A
- Sector results
- Appendix

Alessandro Profumo, Chief Executive Officer

Lucio Valerio Cioffi, General Manager

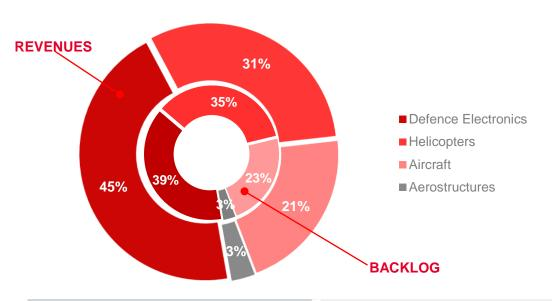
Alessandra Genco, Chief Financial Officer

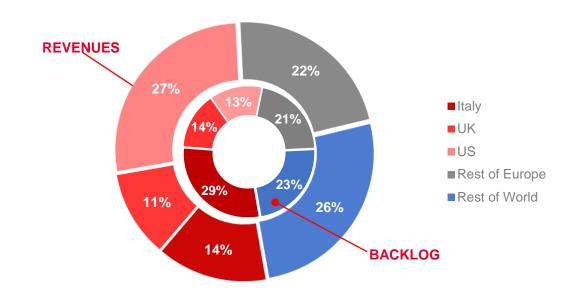
Alessandro Profumo, Chief Executive Officer



# **Revenue and Backlog diversification**

# REVENUES AND BACKLOG BY BUSINESS






**EBITA** 

**REVENUES AND BACKLOG BY** 

**GEOGRAPHY** 



€ 17.3 BN

**NEW ORDERS** 

order backlog
€ 37.5 bn

€ 1.2 BN

## 4Q/FY 2022 Results

## **Group Performance**

€ mln	4Q 2021	4Q 2022	% Change	FY 2021	FY 2022	% Change
New Orders	5,041	5,547	10.0%	14,307	17,266	+20.7%
	5,041	5,547	10.076			
Backlog				35,534	37,506	+5.5%
Revenues	4,571	4,796	4,9%	14.135	14,713	+4.1%
EBITA	516	599	16.1%	1,123	1,218	+8.5%
RoS	11.3%	12.5%	1.2 p.p.	7.9%	8.3%	0.4p.p.
EBIT	466	409	-12.2%	911	961	+5.5%
EBIT Margin	10.2%	8.5%	-1.7p.p.	6.4%	6.5%	0.1p.p.
Net result before extraordinary transactions	358	310	-13.4%	587	697	+18.7%
Net result	358	270	-24.6%	586	932	+58.8%
EPS (€ cents)	0.623	0.472	-24.2%	1.019	1.623	+59.3%
FOCF	1,596	1,433	-10.2%	209	539	+157.9%
Group Net Debt				3,122	3,016	-3.4%
Headcount				50,413	51,392	+1.9%

Free Operating Cash-Flow (FOCF): this is the sum of the cash flows generated by (used in) operating activities (which includes interests and income taxes paid) and the cash flows generated by (used in) ordinary investment activity (property, plant and equipment and intangible assets) and dividends received

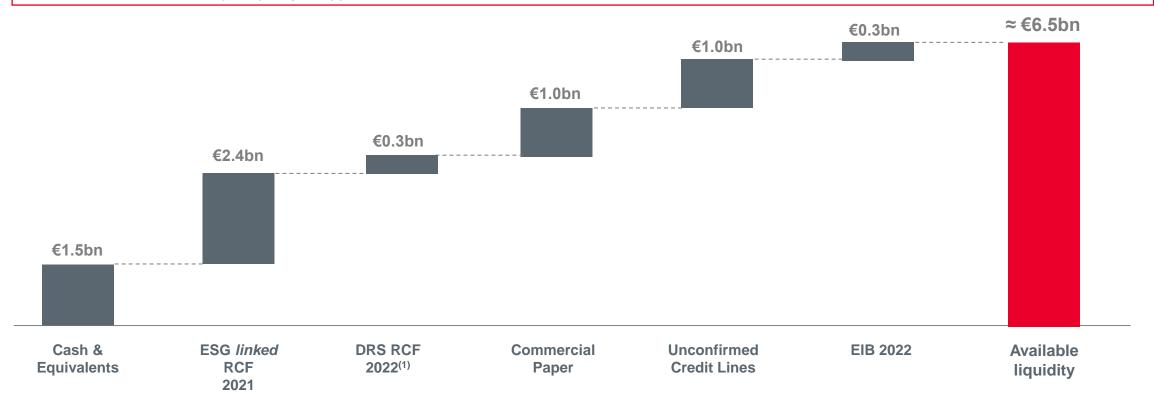


© 2022 Leonardo - Società per azioni FY 2022 Results

# Solid Group liquidity ensures adequate financial flexibility

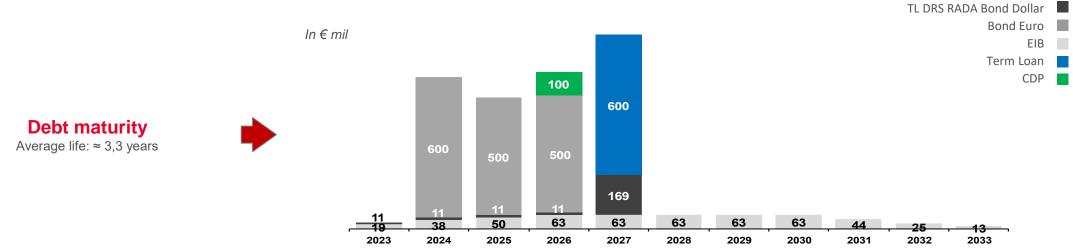
- Available credit lines
  - ESG Credit Line signed in October 2021 equal to € 2.4 bn
  - Existing unconfirmed credit lines equal to € 1.0 bn
  - Commercial Paper, signed in August 2022, equal to € 1.0 bn
  - New «Sustainability-Linked» EIB loan equal to € 0.3 bn

together with the Revolving Credit Facility signed in November 2022 by Leonardo DRS, following the merger with RADA, equal to \$ 0.3 bn and cash inhands ensure a Group's liquidity of approx. € 6.5bn





## **Balanced debt maturity profile**



Repayment Conditions of New Debt Instruments



 Leonardo DRS, following the merger with the company RADA, has signed total funding of \$500mil expiring in 5 years (of which \$225mil Term Loan fully drawn on December 31, 2022 and agreement for \$275mil Revolving Credit Facility fully undrawn on December 31, 2022)

#### **CREDIT RATING** Before last review Date of review As of today Moody's Ba1 / Positive Outlook Ba1 / Stable Outlook July 2022 S&P BB+ / Positive Outlook BB+ / Stable Outlook May 2022 BBB- / Stable Outlook **Fitch** BBB- / Negative Outlook January 2022



© 2022 Leonardo - Società per azioni FY 2022 Results

# Capex initiatives that align our portfolio with SDGs represent 50% of the total

# New initiatives increasing industrial process efficiency

#### **Energy efficiency**

Transition to LED technology for most industrial plants

#### Water efficiency

Reduction of consumption through modernisation of water networks and correct recovery of wastewater

#### Re-industrialization projects

Implementation of automated equipment and digital solutions in order to increase competitiveness and product reliability for both existing and upcoming programs (ATR and EuroMALE)

#### **Barrel production line**

Production line improvement with machines substitution in order to increase production rate and to reduce waste in the process

#### Digitalization

Digitalization of manufacturing and engineering processes driven by upgrade applications (such as SAP and Product Life-cycle Management) in order to reduce waste and improve quality



# New products included in our SDGs-aligned portfolio

#### M-346 and M-345

Our trainers through a greater use of simulation systems allow a reduction of the flight-hours resulting in benefits on carbon footprint and emissions

#### AW609

First civil tiltrotor to be certified which will represent and enabler technology for prosperity and progress combining into one aircraft the benefits of helicopter and fixed-wing aircraft

#### **AW169**

Light Intermediate helicopter with class-leading technology that guarantees the highest performance also representing a solution for a healthier planet along with operating capability in the most challenging conditions

#### **Integrated Sensors Suite**

New AESA multifunctional radars suite for naval platforms with state-of-the-art technologies. The new materials and manufacturing process for AESA antennas reduce power consumption and increase sustainable production

#### **Falco Xplorer**

RPAS designed for persistent multi-sensor strategic surveillance with situation awareness capability. The increase in performance in terms of persistence allows to reduce the number of missions and to optimize the flight profiles, leading to carbon footprint reduction.





# Development costs capitalised as intangible assets as at 31 December 2022

€ mln	Self Funded National Security	Self Funded Other	Total
01 January 2022 Opening Balance	1,760	849	2,609
Gross R&D capitalised Depreciation and write offs Disposals Subtotal Other Changes (*)	98 (85) - 13 1	133 (40) (1) 92 2	231 (125) (1) 105 3
Net R&D capitalised	14	94	108
31 December 2022	1,774	943	2,717

<sup>(\*)</sup> Movements w/o cash and PL effects



FY 2022 Results

# **Covenant FY2022**

	FY2022A Post IFRS 16
EBITDA*	€ 1,671 mln
Net Interest	€ 104 mln
EBITDA / Net Interest	16.1
THRESHOLD	> 3.25

Group Net Debt
Leasing (IFRS 16)
Financial Debt to MBDA
Group Net Debt for Covenant
EBITDA*
Group Net Debt / EBITDA
THRESHOLD

FY2022A Post IFRS 16
€ 3,016 mln
- € 570 mln
- € 713 mln
€ 1,733 mln
€ 1,671 mln
1.0
< 3.75

© 2

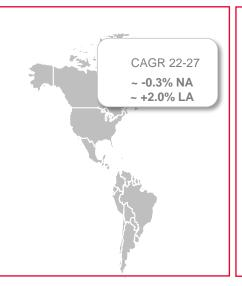
© 2022 Leonardo - Società per azioni FY 2022 Results

<sup>\*</sup> EBITDA net of depreciation of rights of use

## **Defence Budget perspectives**

#### **USA**

- USA: the main defense spender worldwide (> 780B \$ in 2022)
- Return to growth expected from
- 2026 (>840 B \$ expected in 2023)



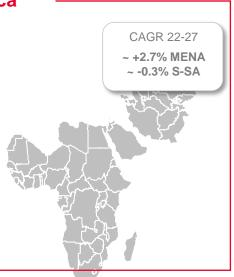
#### **Asia Pacific**

- Asia Pacific: > 570B \$ in 2022
- China the main spender
- Significant Defense budgets in South Korea, India and Japan, with annual values> 50B \$



#### **Middle East - Africa**

- Iran and Saudi Arabia are the major spenders
- Defence budget in this area started decreasing from 2017, due to lower crude oil price
- Growing tensions in the area are expected to change this trend



#### **Europe**

- Germany: € 57B target 2% in 2023
- France: € 60B target 2% in 2025
- UK: € 70B target 3% in 2030
- Italy: € 33B target 2% in 2028
- Poland: € 13B target 4% in 2023



彩

49

# **Important progress towards ESG from 2018**

Progress on environment and climate change



#### 2018 - 2022 progress

- -37% intensity\* CO<sub>2</sub> Scope 1 & 2 emissions location based
- -24% intensity\* of **energy** consumption
- -26% intensity\* of waste produced
- -30% intensity\* of water withdrawals
- 75% of employees work at sites with certified **environmental management** systems (from 66% in 2017)

Progress on social impact and people



- +14% workforce growth vs 2017
- >22,000 people hired
- Under 30 employees from 8.2% in 2017 to 11.2% in 2022
- Female managers on total managers from 15% in 2017 to 19% in 2022
- Injury rate reduction by 53% vs 2017
- **80%** of employees work at sites with certified **health and safety** management systems (from 56% in 2017)

Data baseline 2017



<sup>\*</sup> On revenues

## Our main ESG achievements in 2022

	LEONARDO RATING	SCALE (low   high)	LEONARDO RANKING in the sector	SECTOR Score average	
MSCI	Α	CCC AAA	Top 10	BBB	
SUSTAINALYTICS	<b>21.2</b> medium risk	40+  0 Severe - Negligible	2 <sup>nd</sup> /99	34.9	
S&P	87	0 100	1 <sup>st</sup> /92	22	
CDP	A-	D- A	-	С	
MOODY'S ESG	62	0 100	3 <sup>rd</sup> /19	41	
ISS ESG	С	D- A+	Decile 1	D+	



**Confirmed** for the third time in Bloomberg's **Gender Equality** Index (GEI).



**Confirmed in the MIB** ESG Index, including BORSA ITALIANA the best 40 Italian listed companies for ESG performance.

**TRANSPARENCY INTERNATIONAL**  Included in band A, the highest in the Defence Companies Index on Anti-Corruption and Corporate Transparency

## SAFE HARBOR STATEMENT

NOTE: Some of the statements included in this document are not historical facts but rather statements of future expectations, also related to future economic and financial performance, to be considered forward-looking statements. These forward-looking statements are based on Company's views and assumptions as of the date of the statements and involve known and unknown risks and uncertainties that could cause actual results, performance or events to differ materially from those expressed or implied in such statements. Given these uncertainties, you should not rely on forward-looking statements.

The following factors could affect our forward-looking statements: the ability to obtain or the timing of obtaining future government awards; the availability of government funding and customer requirements both domestically and internationally; changes in government or customer priorities due to programme reviews or revisions to strategic objectives (including changes in priorities to respond to terrorist threats or to improve homeland security); difficulties in developing and producing operationally advanced technology systems; the competitive environment; economic business and political conditions domestically and internationally; programme performance and the timing of contract payments; the timing and customer acceptance of product deliveries and launches; our ability to achieve or realise savings for our customers or ourselves through our global cost-cutting programme and other financial management programmes; and the outcome of contingencies (including completion of any acquisitions and divestitures, litigation and environmental remediation efforts).

These are only some of the numerous factors that may affect the forward-looking statements contained in this document.

The Company undertakes no obligation to revise or update forward-looking statements as a result of new information since these statements may no longer be accurate or timely.



## **CONTACTS**

**Valeria Ricciotti** 

**Head of Investor Relations and Credit Rating Agencies** 

+39 06 32473.697

valeria.ricciotti@leonardo.com

**Leonardo Investor Relations and Credit Rating Agencies** 

+39 06 32473.512

ir@leonardo.com









