

Leonardo Presentation

Alessandro Profumo Alessandra Genco Chief Executive Officer
Chief Financial Officer





Agenda

- > Leonardo Overview
- > 1Q 2020 Results
- > Sector Results
- > Appendix



Delivering long term sustainable growth

- A lot was achieved in recent years: we have delivered on promises and executed our Industrial Plan
 - Well balanced business
 - Solid Backlog
 - Met or beated targets on all metrics

COMMERCIAL STRATEGY

- FY19 Orders € 14.1 bn (vs. € 12.5 - 13.5 bn Guidance)
- FY19 Revenues € 13.8 bn (vs. € 12.5 - 13.0 bn Guidance)

OPERATING PERFORMANCE

- FY19 EBITA € 1,251 mln
 (vs. € 1,175 1,225 mln Guidance)
- FY19 RoS **9.1%**
- FY19 Net Result € 822 mln

CASH GENERATION AND FINANCIAL STRATEGY

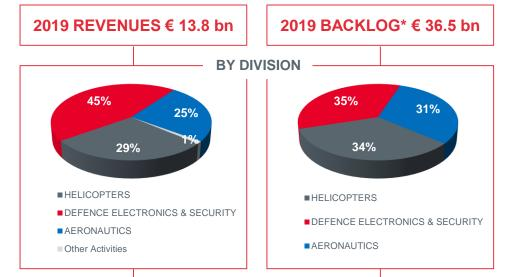
- FY19 FOCF € **241 mln** (vs. ca. € 200 mln Guidance)
- FY19 Group Net Debt* € 2.8 bn (in line with Guidance)

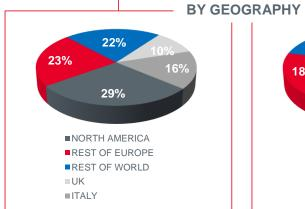
- Clear targets in our priority sectors and clear view of the strategic path
- Actively managing current challenges due to COVID-19

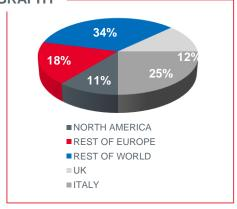
彩

Well balanced business

Military / Governmental business accounts ca. 82% of 2019 Revenues; Civil ca. 18%







*Not including Soft Backlog

GLOBAL PLAYER IN THE AEROSPACE, DEFENCE AND SECURITY













Our global presence

Stronger international footprint

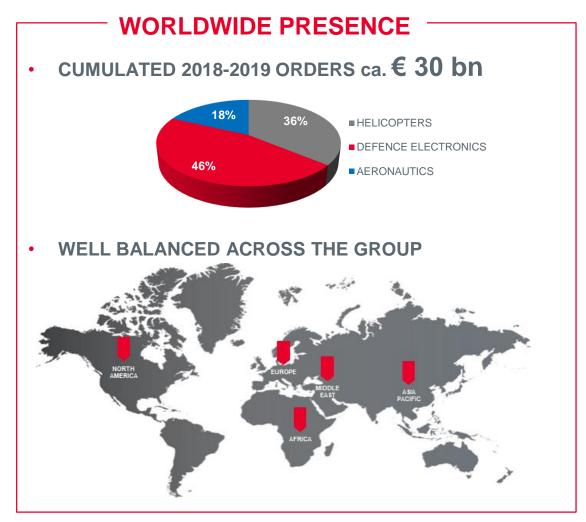
Outstanding achievements

- i.e. NH90 in Qatar
- i.e. MH-139, TH-119 and MFoCS in US
- i.e. M345 in Italy
- i.e. AESA radar in UK (hundreds of Electronics contracts with individual value < € 10 mln)

Top line growth driven by high quality products and solutions

Accelerating Order Intake

- ca. **€ 30 bn** in 2018-2019
- > 40% of 2018-2022 target



ca.**150** countries use our products, systems and services

77% of Italian-based production is exported with a value of € 6.9 bn



Clear targets in our priority sectors

GLOBAL

- World leader in Helicopters and in Simulation solutions & Training
- Leader in Europe in Defence Electronics and reference partner for DoD and US primes
- Key player in international cooperation programmes (i.e. Eurofighter LTE, Tempest)
- Partner of choice of Institutions for Safety and Cyber Security
- Key player in Space through the Space Alliance



















Clear view of the strategic path

STRENGTHEN OUR CORE

- Keep strong focus on our core to fuel growth
- Delivering the significant Backlog
- Exploiting full potential of product Portfolio (platforms + sensors & systems)
- Grow Customer Support & Training
- Capturing growing demand for Cyber Defence

TRANSFORM TO GROW

- Adding new capabilities
- Leveraging these capabilities in a more integrated way across businesses
- Evolving to meet changing market and customer needs

MASTER THE NEW ACCELERATING INNOVATION

- Identify, develop, leverage, scale new technologies "transversal" across the Group
- Fully digitalized in engineering, products and offering
- Drive innovation leveraging our 10,000 engineers talent pool



Actively managing current challenges

- Proud of how our organisation and our people have responded
- Moved quickly to keep our people safe and ensure business continuity
- Relatively resilient military and governmental; civil demand slowdown
- COVID-19 impact on production efficiencies, programme execution and deliveries
- Mitigating actions and recovery plans already in place
- Too early to assess the full impact of the pandemic: FY2020 Guidance suspended
- Confidence in long-term strengths



What we are seeing

Current dynamics

MARKET DYNAMICS

OUR EXPERIENCE

SALES / COMMERCIAL

- Travel restrictions affecting commercial campaign finalisation
- Slowdown in civil demand civil ca.
 18% of 2019 revenues
- Travel ban impacting deliveries

- No major disruption to campaigns to date but potential to have an effect across the Group
- OEMs crisis expected to impact on Aerostructures
- Helicopters deliveries down (11 in 1Q20 vs 19 in 1Q19)
- No deliveries in ATR in 1Q20

OPERATIONS

- New rules to protect people affecting
 - > Productivity and efficiencies
 - > Programme execution

- Facilities are all running, however in 1Q2020
 - Lower presence in sites as well as lower efficiency driving lower productive hours
 - Slowdown already visible on programme execution across divisions

SUPPLY CHAIN

- Potential effects on key suppliers
- No major disruption so far but remains a concern will continue to monitor closely



Our actions and responses

Clear recovery plan and mitigation actions

PROTECTING OUR PEOPLE

Moved fast

- Protective measures to ensure safety
- Adapted working practices
- No employees furloughed

PROTECTING OUR BUSINESS - ACTIVELY USING ALL AVAILABLE LEVERS

I. ACTIVELY WORKING WITH DOMESTIC CUSTOMERS

- Leveraging institutional support
- Leveraging technologies in emerging opportunities

2. RECOVERING OPERATING AND INDUSTRIAL PERFORMANCE

- Return to normal in our plants, maximising smart working effectiveness
- Reassess production/delivery plans and align purchase plans
- Continuous review of impacts and recovery plan with divisions

3. SUPPLY CHAIN MANAGEMENT

Actively assessing potential issues

4. PRIORITISE INVESTMENTS

ca.20%-25% savings expected

5. COST REDUCTION

- Cost revisions on all programmes and expenses
- Controllable costs down 10-15%
- Labour cost savings ca. 10%

6. STRENGHTEN LIQUIDITY

€ 2 bn additional credit facilities



Agenda

- > Leonardo Overview
- > 1Q 2020 Results
- > Sector Results
- > Appendix



1Q 2020 highlights

Solid Order growth with COVID-19 beginning to impact performance

- Good start to the year both commercially and operationally
- Commercial strategy achieving targets in line with our expectations
 - Strong Q1 Orders at € 3.4 bn up 36% YoY with Book to Bill at ≈ 1
 - Solid Backlog at € 37 bn ensuring ca. 2.5 years of equivalent production
- March impacted by measures introduced to combat COVID-19
 - Lower productivity and slowdowns in programme executions
 - Delay in deliveries in civil Helicopters and ATR due to the travel ban
- Significant impact seen on Q1 Revenues and EBITA, less material on FOCF
 - Revenues at € 2.6 bn slightly lower YoY mainly due to slowdown in programme execution and lower deliveries
 - EBITA at € 41 mln, down 75% YoY, due to lower revenues and lower productivity
 - FOCF at € -1.6 bn in line with cash seasonality and partially affected by COVID-19
- 2020 Guidance suspended

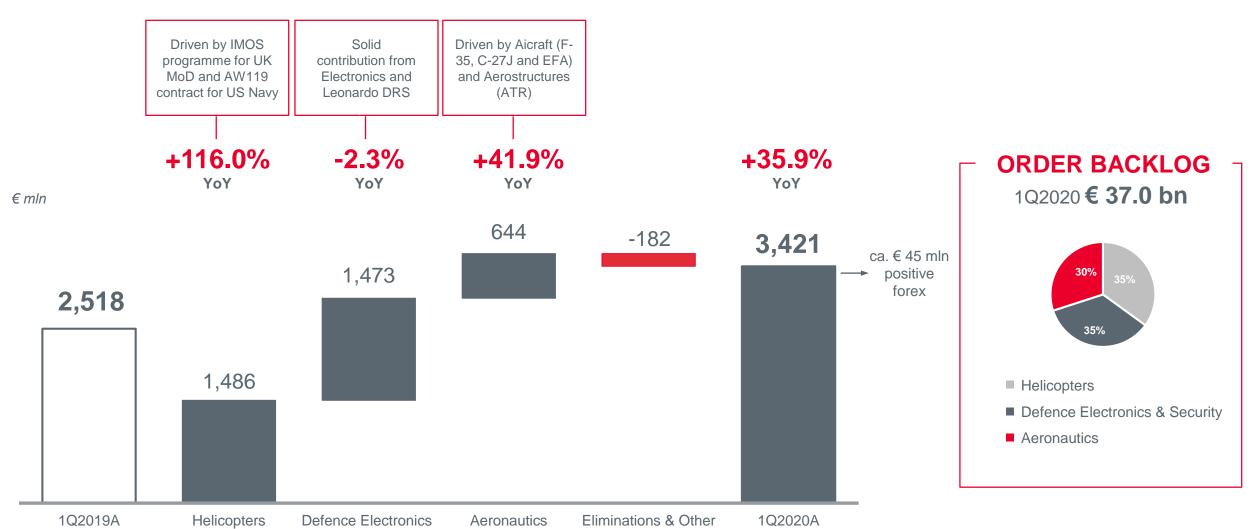


Order Intake

© 2020 Leonardo - Società per azioni

Continuous positive commercial momentum

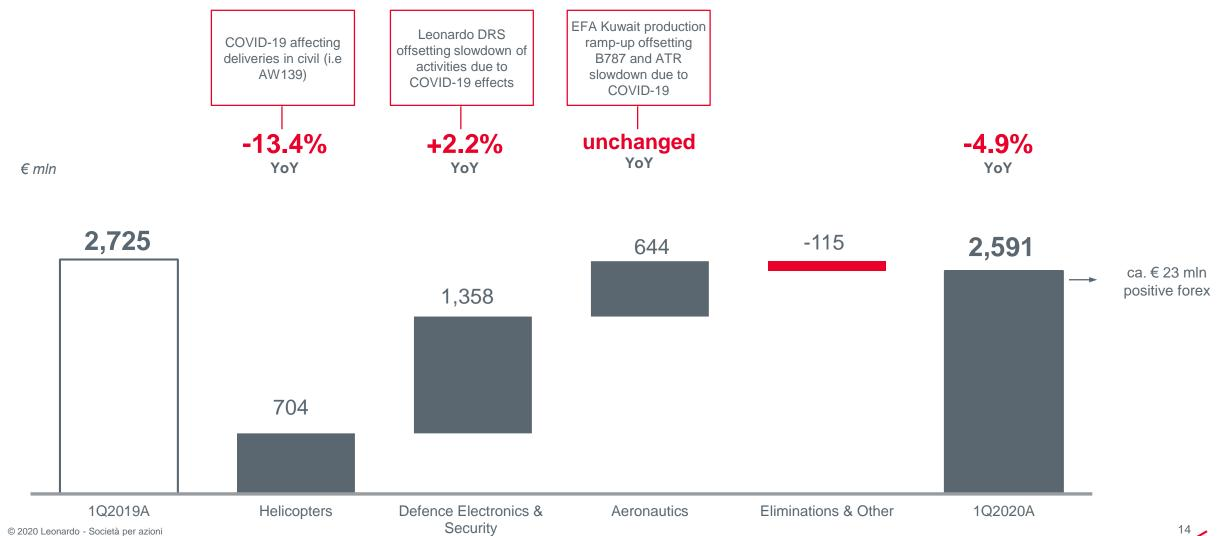
& Security





Revenues

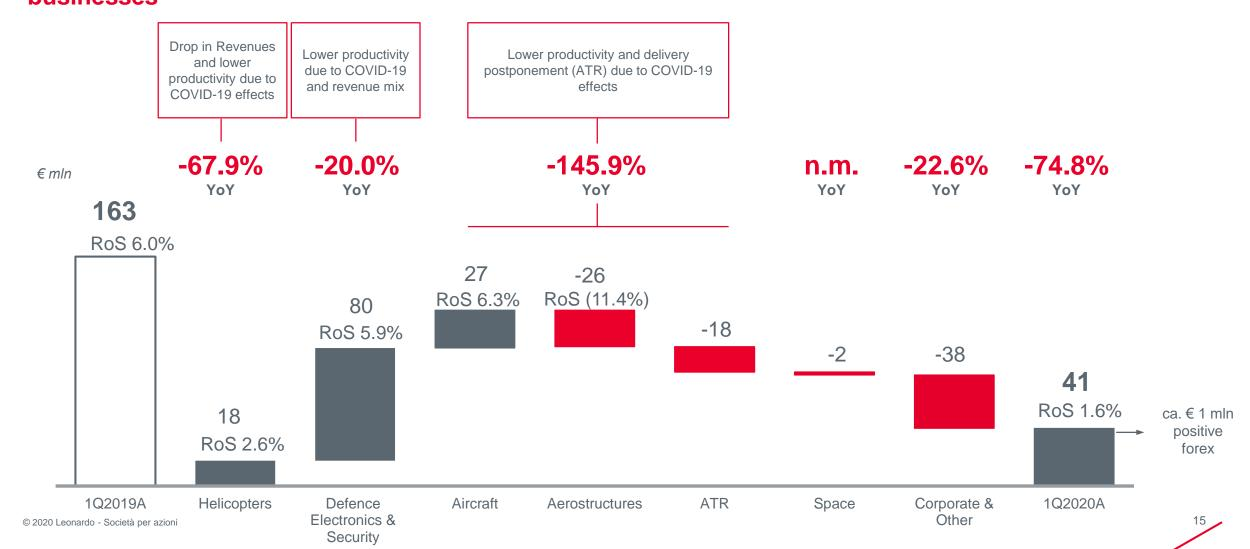
5% down YoY driven by Civil Helicopter deliveries, due to COVID-19



彩

EBITA and **Profitability**

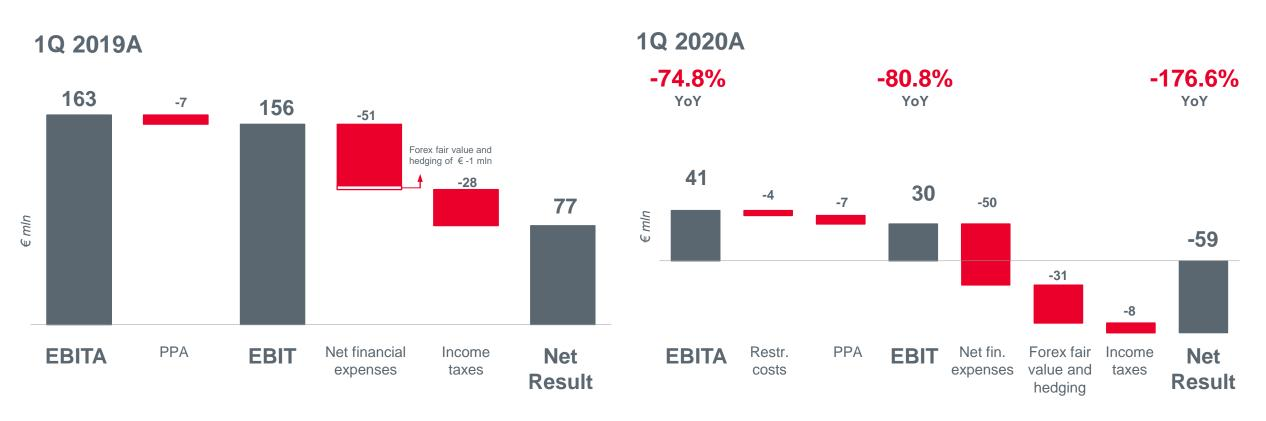
Performance affected by COVID-19 leading to lower revenues and lower productivity across all businesses



米

From EBITA to Net Result

Net Result affected by EBITA performance and higher financial expenses FX related

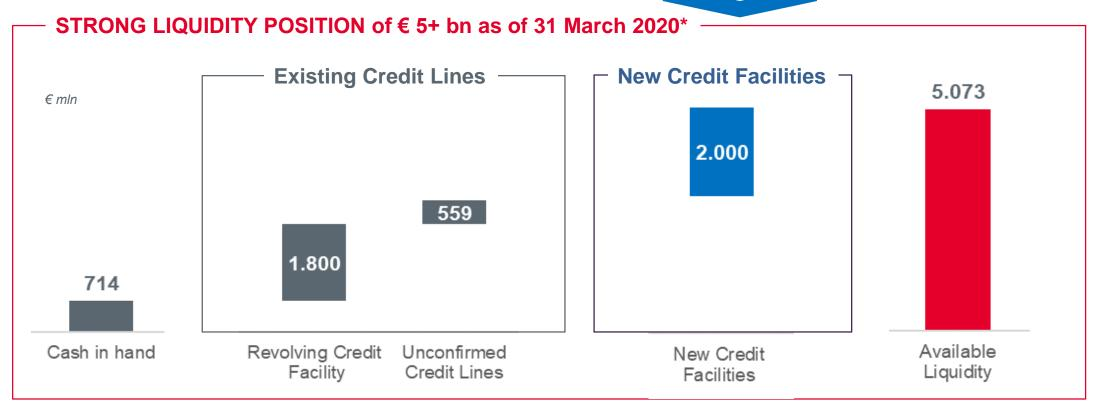


- EBIT down 80.8% due to EBITA decrease
- Net Result at €-59 mln affected by EBITA performance and higher financial expenses, associated with forex fair value and hedging



Strong liquidity position

- On May 6, 2020 **Leonardo signed € 2.0 bn credit facilities** with a pool of leading international bank
 - > The new facilities have a maturity up to 24 months and have no financial covenants
- The credit lines will support the Group's financial flexibility and bolster liquidity





Bond Dollar Bond Euro

May 2020

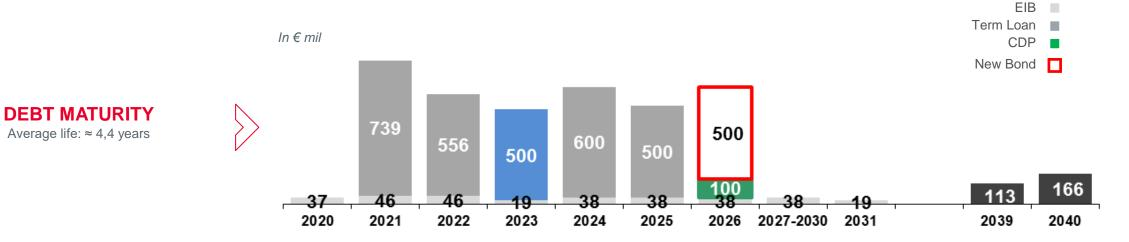
Balanced debt maturity profile

CREDIT RATING

Fitch

New euro bond aimed at refinancing existing bond

BBB- / Negative Outlook



BBB- / Stable Outlook

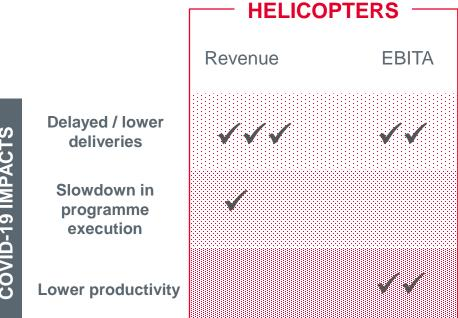
	As of today	Before last review	Date of review
Moody's	Ba1 / Stable Outlook	Ba1 / Positive Outlook	October 2018*
S&P	BB+ / Stable Outlook	BB+ / Positive Outlook	April 2020

^{*} In May 2019, Moody's upgraded Leonardo's Baseline Credit Assessment (BCA) to ba1 from ba2 and affirmed the Ba1 Corporate Family Rating (CFR)

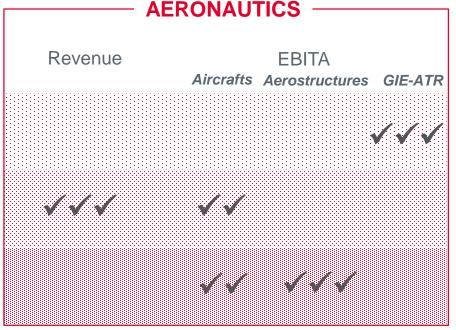


What we are seeing **COVID-19 Impact on Divisions in Q1**

- Measures implemented to contain virus spread, including travel bans and lockdowns, impacted Q1
 - Inability to finalise deliveries
 - Programme execution slowdown
 - Lower productivity







COVID-19 IMPACTS



What we are seeing

- Leonardo strategically relevant for our domestic markets
- Q1 reflecting initial impact of COVID-19 Q2 expected to be affected the most
- FY2020 COVID-19 impact will be significant but not yet reliably quantifiable: 2020 Guidance suspended
- Mitigating actions promptly in place
- Short-term challenges do not change the Group's solid medium-long term fundamentals

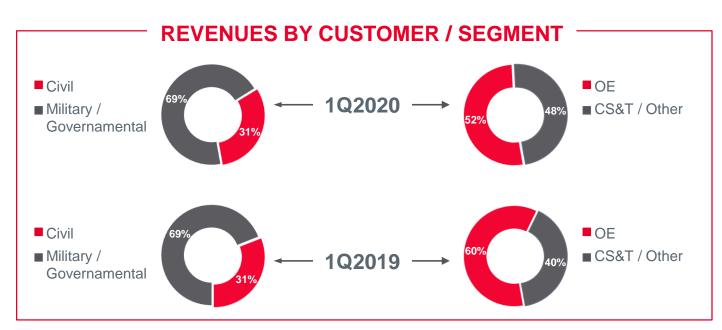
SECTOR RESULTS

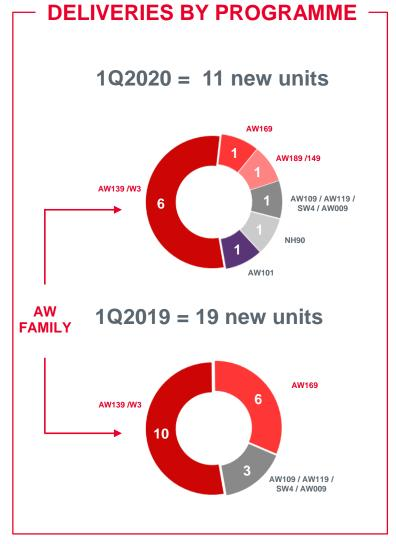


Helicopters

€	1Q 2019	1Q 2020	% Change
Orders	688	1,486	+116.0%
Revenues	813	704	-13.4%
EBITA	56	18	-67.9%
RoS	6.9%	2.6%	-4.3 p.p.

FY 2019	
4,641	
4,025	_
431	_
10.7%	_







Defence Electronics & Security

ELECTRONICS - EU						
€ mln	1Q 2019	1Q 2020	% Change	FY 2019		
CHIII						
Orders	823	862	+4.7%	4,444		
Revenues	874	846	-3.2%	4,289		
EBITA	76	46	-39.5%	427		
RoS	8.7%	5.4%	-3.3 p.p.	10.0%		
LEONARDO DRS						
€ mln	1Q 2019	1Q 2020	% Change	FY 2019		
Orders	687	615	-10.5%	2,611		
Revenues	461	523	+13.4%	2,438		
EBITA	24	34	+41.7%	186		
RoS	5.2%	6.4%	+1.2 p.p.	7.6%		

Avg. exchange rate €/\$ @ 1.1023 in 1Q2020 Avg. exchange rate €/\$ @ 1.1357 in 1Q2019



Aeronautics

	€ mln	1Q 2019	1Q 2020	% Change	FY 2019
Orders	-	454	644	+41.9%	2,788
Revenues	-	644	644	unchanged	3,390
EBITA	-	37	-17	-145.9%	362
RoS	_	5.7%	-2.6%	-8.3 p.p.	10.7%

Space



APPENDIX



1Q2020 Results

Headcount

Group Performance		10.000			5 77.0070
	€ mIn	1Q 2019	1Q 2020	% Change	FY 2019
New Orders		2,518	3,421	+35.9%	14,105
Backlog		36,575	37,000	+1.2%	36,513
Revenues	_	2,725	2,591	-4.9%	13,784
EBITA		163	41	74.8%	1,251
	RoS _	6.0%	1.6%	-4.4 p.p.	9.1%
EBIT		156	30	-80.8%	1,153
E	BIT Margin	5.7%	1.2%	-4.5 p.p.	8.4%
Net result before extraordinary transa	ctions	77	-59	-176.6%	722
Net result		77	-59	-176.6%	822
EPS (€ cents)	_	0.134	-0.103	-230.1%	1.428
FOCF		-1,114	-1,595	-43.2%	241
Group Net Debt		4,016	4,396	+9.5%	2,847

Free Operating Cash-Flow (FOCF): this is the sum of the cash flows generated by (used in) operating activities (which includes interests and income taxes paid) and the cash flows generated by (used in) ordinary investment activity (property, plant and equipment and intangible assets) and dividends received

48,040

© 2020 Leonardo - Società per azioni

49,180

+2.4%

49,530



Covenant FY2019

	FY2019A Post IFRS 16		FY2019A Post IFRS 16
EBITDA ⁽¹⁾	€ 1,743 mln	Group Net Debt	€ 2,847 mln
Net Interest	€ -182 mln	Leasing (IFRS 16)	€ -451 mln
		Financial Debt to MBDA	€ -651 mln
		Group Net Debt for Covenant	€ 1,745 mln
		EBITDA	€ 1,743 mln
EBITDA / Net Interest	9.6	Group Net Debt / EBITDA	1.0
THRESHOLD	> 3.25	THRESHOLD	< 3.75

(1) EBITDA net of depreciation of rights of use (€74mln)



Development costs capitalised as intangible assets as at 31 December 2019

€ mIn	Self Funded National Security	Self Funded Other	Total
01 January 2019 Opening Balance	1,760	476	2,236
Gross R&D capitalised Depreciation and write offs Disposals Other Changes (*)	204 -102 0 -57	66 -32 -2 -5	270 -134 -2 -62
Net R&D capitalised	45	27	72
31 December 2019	1,805	503	2,308

^(*) Movements w/o cash and PL effects



Contacts

Valeria Ricciotti

Head of Investor Relations and Credit Rating Agencies

+39 06 32473.697

valeria.ricciotti@leonardocompany.com

Leonardo Investor Relations and Credit Rating Agencies

+39 06 32473.512

ir@leonardocompany.com













MBER OF
OW Jones
ustainability Indices

leonardocompany.com