J.P.Morgan Italian Conference 2018

Leonardo Presentation

Milan, 28 September 2018







Group Overview and Industrial Plan Achievements

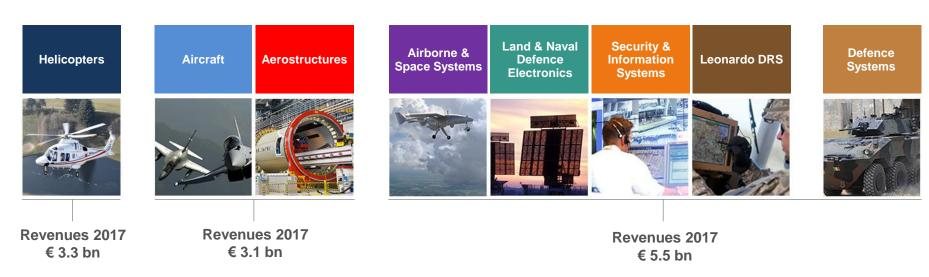
1H2018 Results and Outlook

Sector Results

Appendix



Global player in High Tech Aerospace, Defence and Security business







Key messages



- Significant industrial presence worldwide
- 4 domestic markets

- Key dual-use technologies
- 3 core business
- We intend to execute an Industrial Plan to go back to long-term sustainable growth
 - Attractive market improvement
 - Taking actions to leverage off a new commercial strategy and a new customer centric approach
- Strong portfolio
- Selected investments for growth to enhance further core products and technologies
- 2018 Guidance revised upwards for Orders and FOCF
 - Key contract signed with Qatar
 - 2018 a consolidation year, laying the seeds for a new phase of sustainable growth
- Entering a new phase of solid and sustainable growth in the long term
 - Top-line and profitability improvement
 - Increasing cash-flow generation from 2020
 - Disciplined financial strategy

...with the key objective of creating value for all our stakeholders



Outstanding achievement signed in March and booked in August



28 NH90 (16 TTH for land operations and 12 NFH for naval missions) and a comprehensive support, maintenance training services package and associated infrastructure



Deliveries are expected to start from 2022 and to continue through to 2025

International boost for our world class business



...strongly committed to strengthen business approach



Back to sustainable profitable growth

- New 5 years Industrial Plan launched
 - Confident about the opportunity for Leonardo
 - Well positioned for positive market outlook
 - Leveraging «One Company» model
 - Achieving steady top line and profitability growth
- We are going to set this business up to win
- Sustainable financial strategy
 - Dividend payment: 14 €/cents per share

...fully committed to execute this plan



Clear priorities set

Doing the right things for the long-term

Return to top-line growth

Strict cost control, reinvested in growth

Sustainable improvement in profitability

Focus on cash and a stronger capital structure

ca.€70bn

ca.€200mln

ca. 10%

ca.50%

2018-2022 cumulated orders

Annualised savings identified

ROS by 2020

Avg. 2015-2018 CF Conversion; Accelerating FOCF from 2020

5%-6%

ca.80%

8%-10%

Investment grade

5 yr. Revenue CAGR Reinvested in competitiveness & capability

5 yr. EBITA CAGR

Credit rating

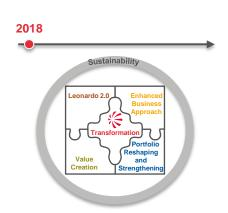
...2018 planting the seeds for growth



Steps forward in the execution of the Industrial Plan

Doing the right things for the long-term

- Sharper commercial focus (Leonardo international and Customer, Support & Training)
- Solid backlog
- Making progress on NH90 Qatar contract
- Helicopters recovery plan on track and successfully executed
- DRS benefitting from strong US market backdrop
- Plan for early retirement signed with Italian Unions to update competence mix
- Focused on cost control and profitability





Sharper commercial focus

To be closer to customer needs

- More export
- Focus on key strategic campaigns
- Customer Support, Service & Training

Product LEADERSHIP

to win with our customers



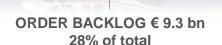


Strong backlog supporting revenue growth

ORDER BACKLOG as at 30 June 2018 = ca. € 33 bn

HELICOPTERS





ELECTRONICS, DEFENCE AND SECURITY SYSTEMS



ORDER BACKLOG € 11.8 bn

35% of total

AERONAUTICS



ORDER BACKLOG € 12.2 bn 37% of total

TOP LINE GROWTH DRIVEN BY

- Current Backlog covering almost 3 years of equivalent production
- Large orders providing long term visibility

DRS «soft backlog» not included

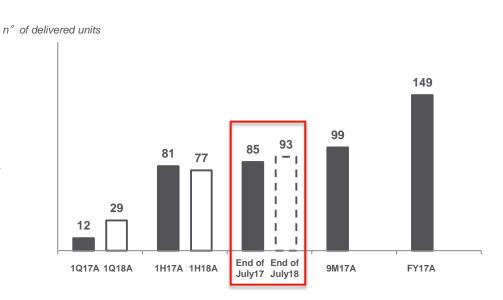
Helicopter markets recovery



Progress on Helicopters

JULY 2018 DELIVERIES OVERTAKING JULY 2017

- Positive market feedback
- On track to improve profitability
- FY2018 expected deliveries materially higher than FY2017







DRS top-line growth outpacing strong US market

	2Q						
\$ min	2018	2017 Restated	% Change	2018	2017 Restated	% Change	FY2017 Restated
Orders	826	529	56.1%	1,250	930	34.4%	2,016
Revenues	504	401	25.7%	959	796	20.5%	1,947
ЕВІТА	25	26	-3.8%	46	51	-9.8%	146
RoS	5.0%	6.5%	-1.5 p.p.	4.8%	6.4%	-1.6 p.p.	7.5%
EBITA excluding TX costs	31	26	19.2%	57	51	11.8%	153
RoS excluding TX costs	6.2%	6.5%	-0.3 p.p.	5.9%	6.4%	-0.5 p.p.	7.9%



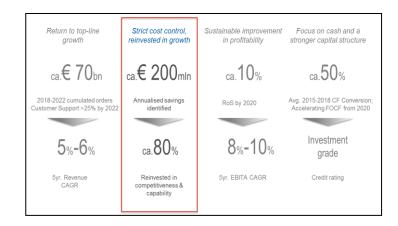
- Well positioned on key programmes supporting growth and higher margins
- Currently investing in development programmes expected to turn into production phase in coming years
- Improving underlying profitability, excluding TX campaign

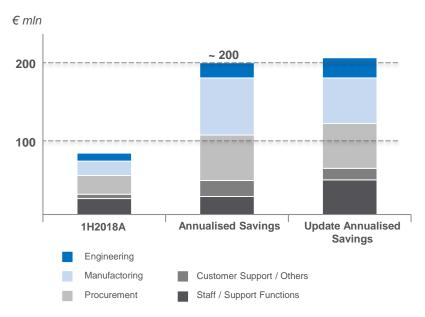
- Strong «soft backlog» creating long term visibility
 - Including large programmes only partially funded and booked
 - 10 programmes generating ca. \$3 bn of «soft backlog»
 - Total opportunities up to 4-5x current funded backlog



Delivering results on cost control initiatives

- 40% of annualised savings identified delivered in the 1H (ca. € 80 mln)
- Potential upside driven by further actions being implemented
- Key Initiatives:
 - Efficiency increase in Manufacturing and Engineering
 - Off-load optimisation
 - Product Should Cost/Design to Cost
 - Logistics and Supply Chain optimisation







Strict cost control to support future growth: recent achievements

- Early retirement plan signed with Italian Unions
 - Up to 1,100 employees and65 managers involved
 - Ca. € 170 mln one-off provision taken in 1H 2018
 - Positive Net Present Value
 - No impact on 2018 FOCF



Supporting competence mix change to meet evolving requirements of the market



LEAP 2020 Programme launched



To optimise supply chain



Prime contractor business supporting long term visibility and growth

Lower margin pass-through but without capital invested

- Large prime contractor business wins supporting long term visibility and better positioning in reference markets
 - Higher margin activities under our responsibility
 - Lower margin pass-through business but with no capital invested
- Rising level of pass-through activities due to large prime contractor wins
 - 2017 pass-through revenues > € 1 bn (ca. 9%)
 - 2017 profitability at 9.2%, up to 10.1% excluding pass-through

Group Overview and Industrial Plan Achievements

1H2018 Results and Outlook

Sector Results

Appendix



1H 2018 Highlights



Solid 1H 2018 performance driven by Helicopters & DRS top line growth

- Orders at € 4.6 bn
- Revenues at € 5.6 bn
- EBITA at € 470 mln, RoS at 8.4%
- FOCF at € (809) mln
- Net Debt at € 3.5 bn



FY 2018 Orders and FOCF Guidance revised upwards



IFRS15 impact affecting quarterly results in Helicopters, as anticipated



Order intake

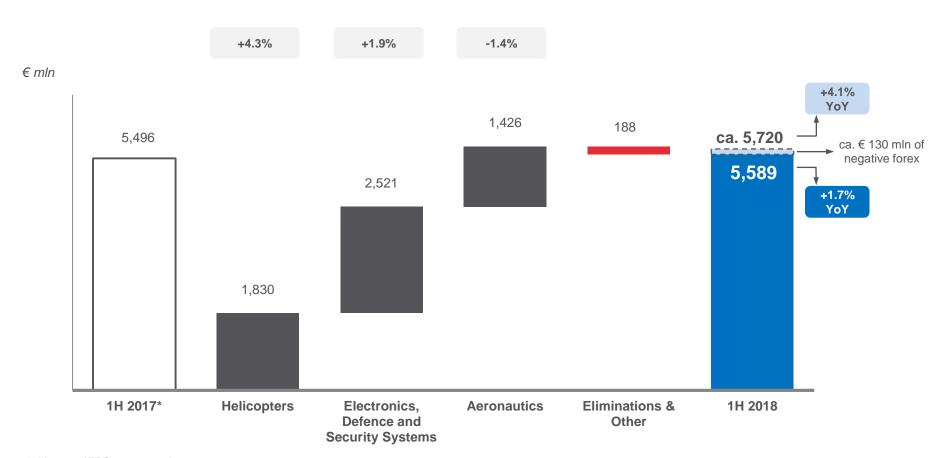
Good performance mainly driven by Helicopters & DRS

ORDER BACKLOG NEW ORDERS +16.4% -0.2% -36.6% € mIn As at 30 June 2018 ca. € 33 bn -6.1% YoY 5,061 1,129 209 ca. 4,755 ca. € 150 mln of negative forex 37% 4,604 2,355 28% -9.0% YoY 1,329 Helicopters Aeronautics Electronics, Defence and Security Systems Helicopters Electronics, Aeronautics Eliminations 1H 2017 1H 2018 Defence and & Other Security **Systems**



Revenues

Positive momentum in Helicopters & DRS

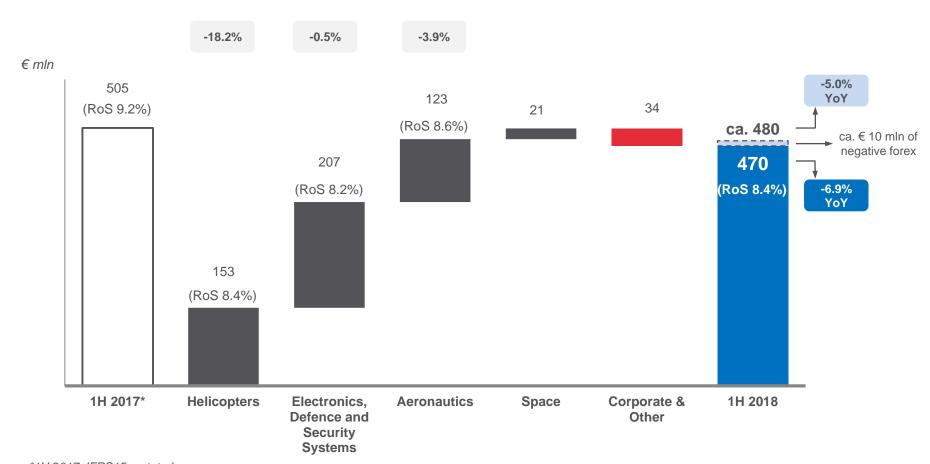


^{*1}H 2017 IFRS15 restated



EBITA and **Profitability**

Steady recovery in Helicopters

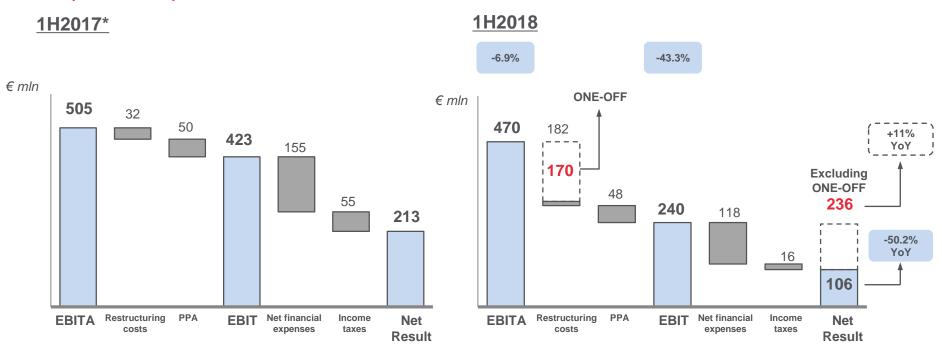


*1H 2017 IFRS15 restated



Net Result affected by € 170mln one-off early retirement costs

To improve competence mix



*1H 2017 IFRS15 restated

EBIT and Net Result including € 170 mln of one-off early retirement costs to improve competence mix to meet evolving requirements of the market

Lower financial charges, due to 2017 bond buyback

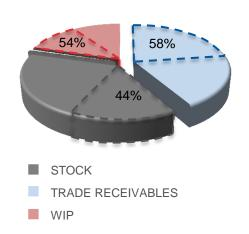


Working Capital under control while supporting FOCF

- Actions to improve Working Capital Performance identified, launched and monitored through KPIs
- First half progress in line with expectations, delivering ~50% of 2018 targets
- FY targets confirmed



FY TARGET / % ACHIEVED TO DATE





2018 Guidance revised upwards for Orders and FOCF

		FY2017A Restated	FY2018E at January '18	FY2018E at July '18
New orders	€ bn	11.6	12.5 – 13.0	14.0 – 14.5
Revenues	€bn	11.7	11.5 – 12.0	11.5 – 12.0
EBITA	€bn	1.08	1.075 – 1.125	1.075 – 1.125
FOCF	€ mln	537	ca.100	300 – 350
Group Net Debt	€ bn	2.6	ca. 2.6	ca. 2.4

2018 exchange rate assumptions: €/USD 1.20 and €/GBP 0.90

SECTOR RESULTS



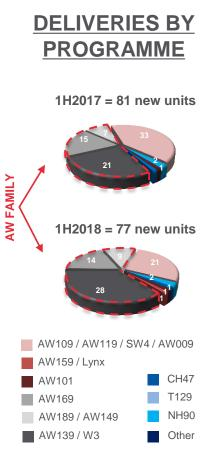
Helicopters

Well positioned to capture growth opportunities

		2Q						
€mln	2018	2017 Restated	% Change		2018	2017 Restated	% Change	FY2017 Restated
Orders	718	683	5.1%		1,329	1,142	16.4%	3,153
Revenues	1,080	1,167	-7.5%		1,830	1,754	4.3%	3,438
EBITA	100	153	-34.6%		153	187	-18.2%	281
RoS	9.3%	13.1%	-3.8 p.p.		8.4%	10.7%	-2.3 p.p.	8.2%

2018 OUTLOOK

- Healthier market outlook driving higher volumes
- Well placed in most attractive segments, leveraging high quality product range
 - Profitability gradually improving; back to double digit in 2020





Electronics, Defence & Security Systems

Remains strong

		2Q							
	€ mIn	2018	2017 Restated	% Change		2018	2017 Restated	% Change	FY2017 Restated
Orders		1,390	1,321	5.2%		2,355	2,360	-0.2%	6,146
Revenues		1,372	1,318	4.1%		2,521	2,474	1.9%	5,550
EBITA		134	120	11.7%		207	208	-0.5%	537
	RoS	9.8%	9.1%	+0.7 p.p.	_	8.2%	8.4%	-0.2 p.p.	9.7%

Of which DRS:

	2Q						
\$ mln	2018	2017 Restated	% Change	2018	2017 Restated	% Change	FY2017 Restated
Orders	826	529	56.1%	1,250	930	34.4%	2,016
Revenues	504	401	25.7%	959	796	20.5%	1,947
ЕВІТА	25	26	-3.8%	46	51	-9.8%	146
RoS	5.0%	6.5%	-1.5 p.p.	4.8%	6.4%	-1.6 p.p.	7.5%
EBITA excluding TX costs	31	26	19.2%	57	51	11.8%	153
RoS excluding TX costs	6.2%	6.5%	-0.3 p.p.	5.9%	6.4%	-0.5 p.p.	7.9%

Avg. exchange rate €/\$ @1.2108 in 1H2018 Avg. exchange rate €/\$ @1.0825 in 1H2017

2018 OUTLOOK

- Revenues and profitability almost flat YoY
 - Upward trends in some business areas
 - Efficiency improvement
 - Higher contribution from development programmes
 - DRS benefitting from positive market trend



Aeronautics

Aircrafts positive outlook offsetting lower ATR and Aerostructures

	2Q						
€ min	2018	2017 Restated	% Change	2018	2017 Restated	% Change	FY2017 Restated
Orders	406	543	-25.2%	1,129	1,780	-36.6%	2,615
Revenues	787	788	-0.1%	1,426	1,444	-1.2%	3,093
ЕВІТА	76	82	-7.3%	123	128	-3.9%	311
RoS	9.7%	10.4%	-0.7 p.p.	8.6%	8.9%	-0.3 p.p.	10.1%
EBITA excluding TX costs	80	82	-2.4%	127	128	-0.8%	311
RoS excluding TX costs	10.2%	10.4%	-0.2 p.p.	8.9%	8.9%		10.1%

2018 OUTLOOK

- Revenues expected almost flat YoY
 - Aircraft benefitting from EFA Kuwait and C-27J export
 - Aerostructures volumes expected to decline
- Profitability in line with 2017
 - Efficiency improvement
 - Higher Aircraft performance

Offsetting Expected lower ATR contribution

 Unsatisfactory Aerostructures performance



SpaceStable outlook



2018 OUTLOOK



Revenues and profitability expected almost in line with 2017

APPENDIX



1H 2018 Results

Group Performance

	_	2Q						
	€ mln	2018	2017 Restated	% Change	2018	2017 Restated	% Change	FY2017 Restated
New Orders	-	2,440	2,414	1.1%	4,604	5,061	-9.0%	11,595
Backlog	-				32,611	33,918	3.9%	33,507
Revenues	-	3,138	3,135	0.1%	5,589	5,496	1.7%	11,734
EBITA	-	317	350	-9.4%	470	505	-6.9%	1,077
	RoS	10.1%	11.2%	-1.1 p.p.	8.4%	9.2%	-0.8 p.p.	9.2%
EBIT	-	119	300	-60.3%	240	423	43.3%	844
	EBIT Margin	3.8%	9.6%	5.8 p.p.	4.3%	7.7%	3.4 p.p.	7.2%
Net result	-	56	164	65.9%	106	213	50.2%	279
EPS (€ cents)	-	0.098	0.286	-65.9%	0.185	0.371	-50.2%	0.482
FOCF	-	248	-104	338.5%	809	531	52.4%	537
Group Net Debt	-				3,474	3,577	2.9%	2,579
Headcount	-				45,989	45,655	0.7%	45,134

Free Operating Cash-Flow (FOCF): this is the sum of the cash flows generated by (used in) operating activities (which includes interests and income taxes paid) and the cash flows generated by (used in) ordinary investment activity (property, plant and equipment and intangible assets) and dividends received

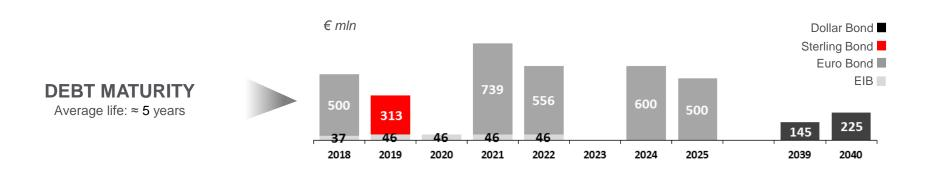


No material impact from IFRS15

- Leonardo applies retrospectively IFRS15 in 2018
- FY2017 and 2017 quarters fully restated in accordance with IFRS15 when presenting the 2018 corresponding quarterly accounts
- Not material preliminary impacts on FY2017 KPI's (higher revenues by ca. 2% and higher EBITA by ca. 1%)
- Cumulative estimated catch-up adjustment to be recognised in equity; ca.
 5% reduction of Group net equity as of 31 December 2017
- More exposed area of activity is civil helicopters



Solid Financial Position as end of June 2018



REVOLVING CREDIT FACILITY

Lower margin Longer life



RCF renegotiated lowering margin (from 100 bps to 75 bps) and amount (from € 2.0 bn to € 1.8 bn). The facility will expire in 2023

CREDIT RATING

	As of today	Before last review	Date of review
Moody's*	Ba1 / Positive Outlook	Ba1 / Stable Outlook	May 2017
S&P	BB+ / Stable Outlook	BB+ / Negative Outlook	April 2015
Fitch	BBB- / Stable Outlook	BB+ / Positive Outlook	October 2017

^{*}Confirmed on May 2018

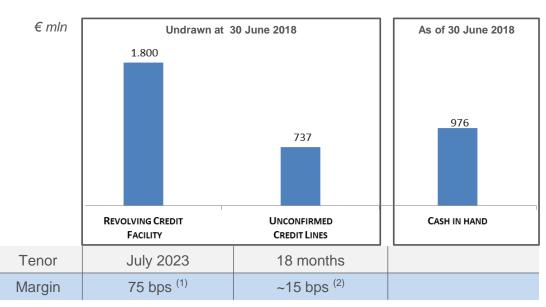
...fully committed to Investment Grade



Availability of adequate committed liquidity lines as end of June 2018

In order to cope with possible swings in financing needs, Leonardo can leverage:

- 30 June cash balance of € 976 mln
- Credit lines worth € 2.5 bn (confirmed and unconfirmed)
- Revolving Credit Facility renegotiated on 14 February 2018, lowering margin (from 100 bps to 75 bps) and amount (from € 2.0 bn to € 1.8 bn). The facility will expire in 2023
- Bank Bonding lines of ca. € 3.6 bn to support Leonardo's commercial activity



- (1) Based on rating as of 30/06/2018
- 2) Average. Expected to be renewed at maturity



Development costs capitalised as intangible assets at 31 December 2017

€ mln	Self Funded National Security	Self Funded Other	Total
01 January 2017 Opening Balance	1,472	490	1,962
Gross R&D capitalised Depreciation and write offs Disposals Other Changes	195 -44 0 9	43 -68 0 -9	238 -112 0 0
Net R&D capitalised	160	-34	126
31 December 2017	1,632	456	2,088



Confident about the opportunity for Leonardo

We are entering a new phase: back to growth









Balance of Civil and Military

Leverage a broad product portfolio

Positioned for market trends





Leonardo addressable market growth

Leonardo revenues in markets with improving trends%1

High quality products valued by our customers



Note:

¹ Based on Leonardo estimates'



We are going to set this business up to win

We cannot cut our way to sustainable growth...

New commercial strategy

New CCO organisation

Increased presence in international markets

Leverage «One Company»

Increased Customer Support & Services

Focused investment

Sales organisations

Product leadership

Digitalisation

Investing in an extended representative offices network 2018-2022



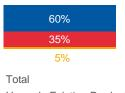
New Orders expected



Customer Support & Services



Increase in R&D activity 2018–2022



Upgrade Existing Products

■ New Product Development



How to achieve double digit profitability by 2020

Helicopters



- ↑ Increasing volumes
- ↑ Maturity of AW169 and AW189
- ↑ Specific issues addressed

Electronics, Defence & Security Systems



- ↑ Increasing volumes
- ↑ Strong backlog
- ↑ DRS momentum

Aeronautics



- ↑ Increasing volumes
- ↑ Strong Aircraft performance
- ◆ Normalised ATR (strong 2016)

RoS: Significant step up

Remain strong

Stable

...benefits of operating leverage and cost control across all businesses



Deeper dive on FOCF

Short-term pressures; longer term improvement

Avg. FOCF p.y. 2015 – 2018



2015 – 2018 Avg. Cash Flow Conversion Rate* ca. 50%

KEY DRIVERS

2018E - 2019E

- 2020E 2022E
- EFA Kuwait working capital build up
- Higher investments
- Customer advances winding down
- Aerostructures underperformance

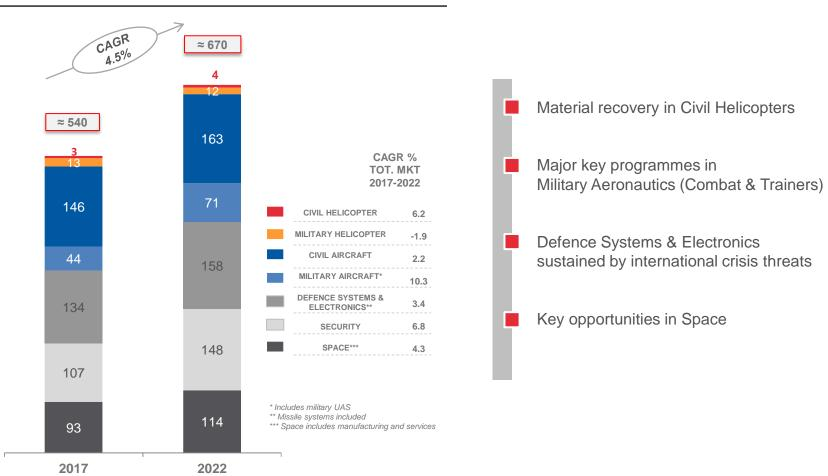
- Higher order intake
- Higher volumes
- Profitability improvement
- Helicopters recovery
- EFA Kuwait contribution
- Lower financial charges

*FOCF / EBITA after cash financial charges and cash taxes



Our core categories are all expected to grow

TOTAL A&D MARKET- EVOLUTION BY BUSINESS - € bn

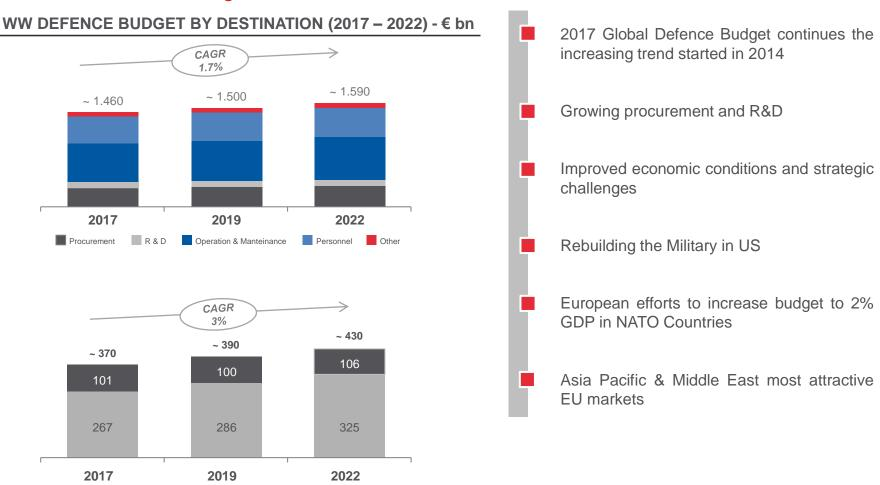


Sources: Leonardo estimates on IHS Jane's, 2017 / Forecast International April 2017 / HSRC 2017 / SDI 2017

39 /



Focus on Defence Budgets - Worldwide



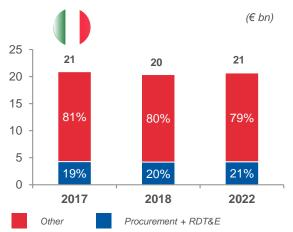
Sources: IHS Jane's Nov2017 and Leonardo estimates; Exchange rate \$/€= 0,90372; IHS Janes - Nov. 2017 RID 7/17

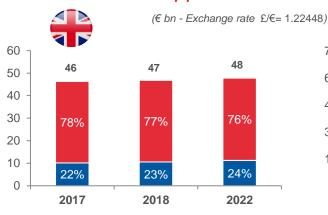
RDT & E

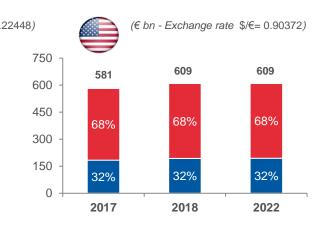
Procurement



Our domestic markets remain stable... with some opportunities









- Possible additional funds in the next few years
- Italy is bucking the trend compared to other NATO Countries
- Procurement continue to receive a limited amount

- Moderate growth in the UK DefenseBudget under pressure
- Confirmation of the Security initiatives outlined in the SDSR and funding
- Defence Equipment Plan in place
- Brexit uncertainties

- Increasing trend in US Defence Spending more than 3% of National GDP
- Procurement expected to grow
- Boosted Cyber Security funds (Cyberspace included)
- Some funds allocated to Foreign Military Financing

Sources: IHS Jane's Nov2017 and Leonardo estimates; Exchange rate £/€= 1.22448; IHS Janes - Nov. 2017 RID 7/17



Potential opportunities from European spending and 2% GDP NATO countries target

EUROPEAN DEFENCE ACTION PLAN



The European Council adopted the *«implementation plan of the global strategies on matters of defence and security»* and the European Defence Action Plan

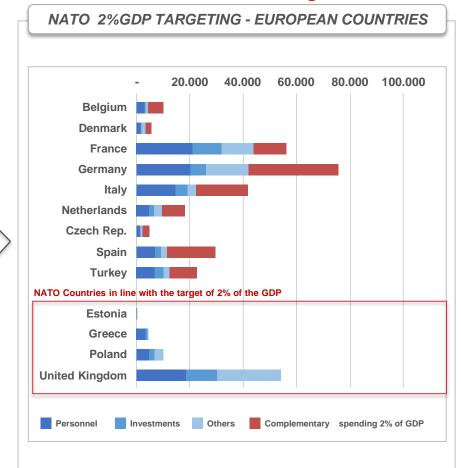
EUROPEAN FUNDS

Research Window»

- Preparatory Action € 90 mln from 2017 to 2020
- EDRP (European Defence Research Program) € 500 mln/year in the period 2021-2028, for a total of € 3.5 bn
- «Capability window»
- Financial instruments for the co-development of technologies and capabilities acquisition
- Defence Industrial Development Plan DIDP € 500 mln on 2019-2020
- DIDP 2 from 2021, € 1 bn from EC with 5x multiplier effect. Overall estimated volumes € 5 bn/year

ACHIEVEMENTS

 Leonardo was awarded the European research tender (OCEAN2020) for naval surveillance technology, issued by the European Union under the 'Preparatory Action on Defence Research'



Source: Leonardo elaboration on Budget NATO estimate, 2017



Strong portfolio focused on 3 core divisions

Helicopters

28% of 2017 Revenue



Electronics, Defence & Security Systems

47% of 2017 Revenue



Aeronautics

25% of 2017 Revenue



- Best in class business
- Outstanding product portfolio
 - Leading margins

- Solid business built on long term contracts
- Healthy backlog
- Key export market exposure

- Key player in leading international programmes
- Strong backlog
 - Attractive product portfolio (i.e. Family Trainer)



World class Helicopter business



- Leadership position in key segments
- Right product strategy
 - A family of Helicopters (AW139, AW169, and AW189) with the same design philosophy and safety standards
- High performing products

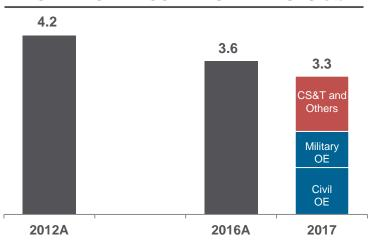
- Well positioned for military opportunities
- Focus on customer support and Training programmes
- Leading innovation (AW609 tiltrotor and RUAV)



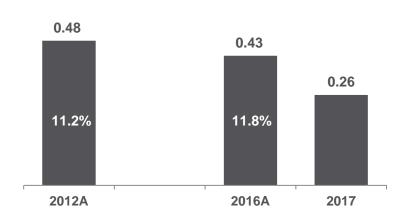
We are clear why we didn't perform in 2017...

Financial impacts

LEONARDO HELICOPTERS REVENUES € bn



LEONARDO HELICOPTERS PROFITABILITY € bn



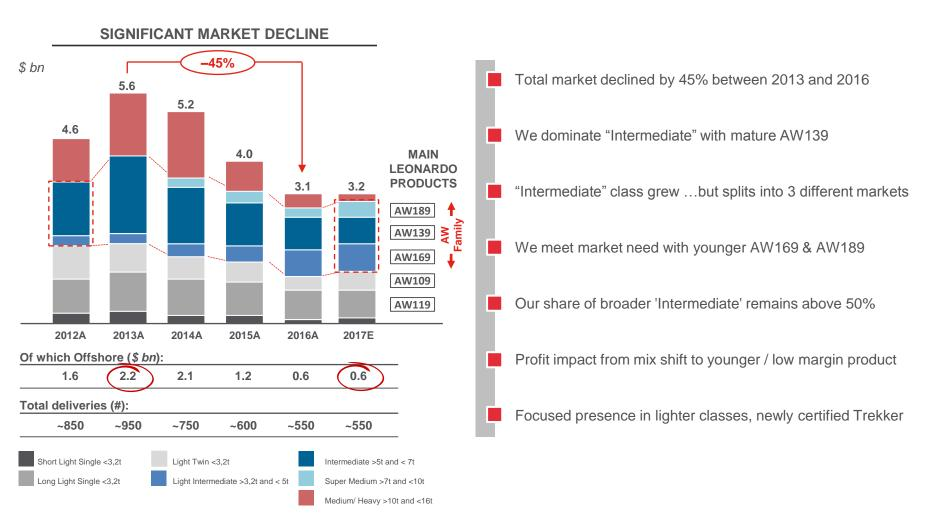
- Lower revenues due to
 - Decline in the civil market
 - Mix effect
 - Reduced contribution from military programs in 2017

- Lower profitability due to
 - Lower volumes
 - Mix change
 - Reworks and inefficiencies
 - Issues on specific 2017 military contracts



We are clear why we didn't perform in 2017...

Strong External Factors in the Civil Market

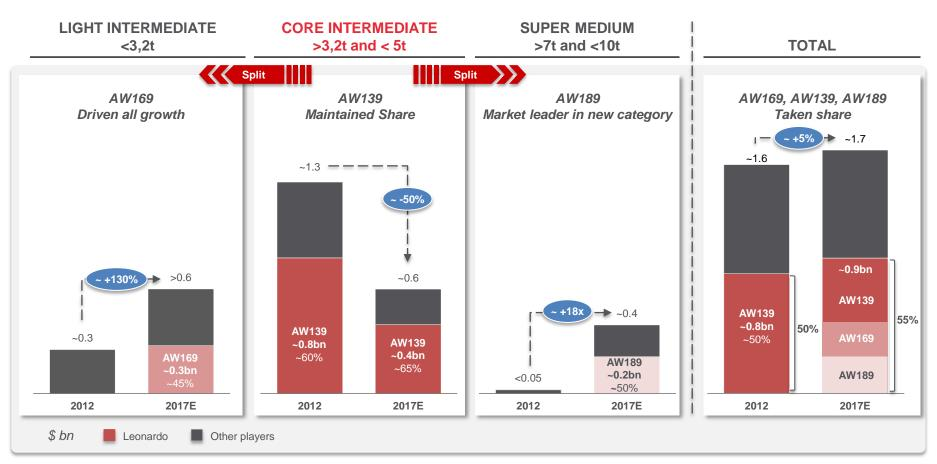


Source: Internal analysis on Leonardo Helicopters reference civil market; Economic Condition 2017; third parties analysis



Illustrating the mix shift in civil 3–10 tonnes range

Leonardo 3–10 tonnes classes revenues have grown between 2012 and 2017 – taking share, but mix impacted profitability



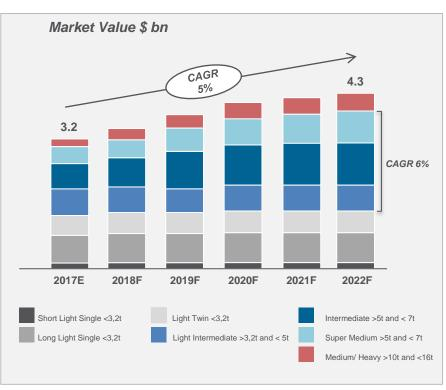
Source: Internal analysis on Leonardo Helicopters reference civil market; Economic Condition 2017; third parties analysis



We have a great opportunity in an improving market

Well positioned in the right areas of Civil

CIVIL HELICOPTERS MARKET FORECAST



Conservative approach, lower than major external analysts' forecasts

Light Intermediate (AW169), Intermediate (AW139) and Medium (AW189) are main growth drivers

Delivering the best value for money

Light classes will experience low growth, high competition and cost sensitivity

 Focused presence in specific segments

Medium/ Heavy segment not attractive

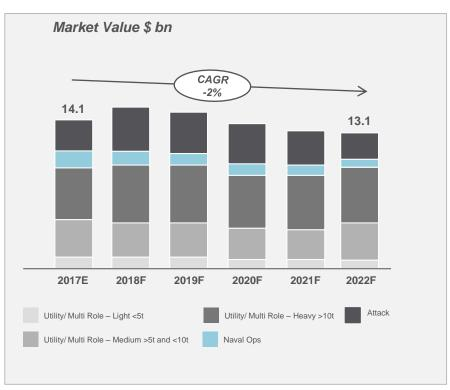
Source: Internal analysis on Leonardo Helicopters reference civil market; Economic Condition 2017; third parties analysis



We have a great opportunity in an improving market

Catching non linear opportunities

MILITARY HELICOPTERS MARKET FORECAST



- Military budget constraints & committed programmes tailing off; waiting for new procurement cycle
 - Utility/Multi-role helicopters, mainly dual use military variant, will largely prevail
 - We are well positioned
 - Wide and strengthening dual use products portfolio
 - Competitive military specialized platforms addressing multi-role, naval and attack segments
 - Priority to diversify, penetrating new geographies

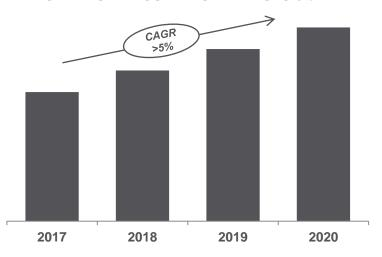
Source: Internal analysis on Leonardo Helicopters reference civil market; Economic Condition 2017; third parties analysis



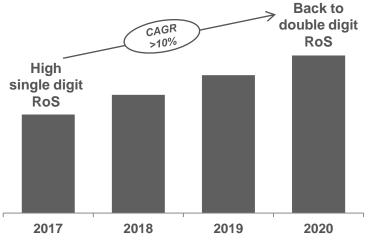
Executing a plan to deliver a return to sustainable growth

Realistic expectations

LEONARDO HELICOPTERS REVENUES € bn







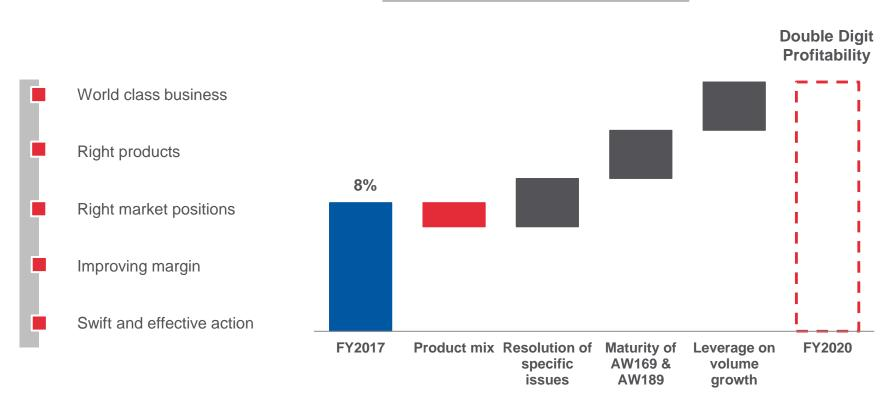
- Back to double digit profitability by 2020
- A return to growth supported by an healthier market outlook
- Capturing growth by improving actions already deployed
- Aimed at delivering effectively what we have planned
 - Roughly 90% of our deliveries in 2018 already have a clear configuration
- Well balanced growth across the three key segments of Civil, Military and Customer Support & Training



Return to double digit profitability 2020

Helicopter recovery

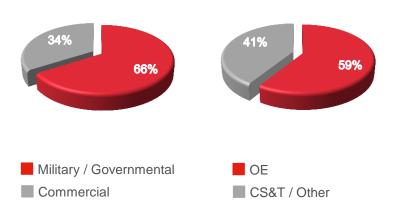
BUILDING BLOCKS OF THE RECOVERY



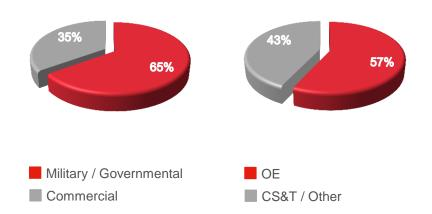


Helicopters

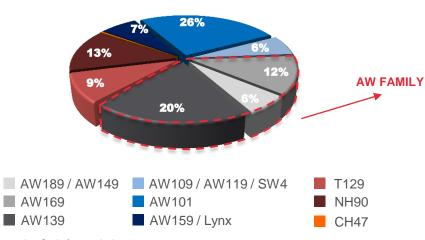
2016 REVENUES BY CUSTOMER/SEGMENT



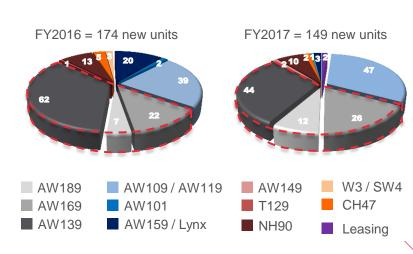
2017 REVENUES BY CUSTOMER/SEGMENT



BACKLOG BY PROGRAMME



DELIVERIES BY PROGRAMME





European leader in Electronics, Defence and Security Systems



- Radars and sensors
- On-board avionics
- Electronic warfare systems
- ISTAR Avionic Surveillance

- C4I Systems / Aero Defence
 - Naval systems
 - Combat systems
 - Combat management Systems
- Cyber Security
- Exposure to the Biggest Defence Market (US) through DRS



Key programmes and technologies to sustain Aeronautics in the long term



- International Cooperation Programmes
 - Eurofighter Typhoon
 - F-35 Lightning II
 - Able to provide complete solutions in Military Training Syllabus
 - Trainer Aircraft (M-345 HET, M-346)
 - Ground Based Training System (GBTS) for pilots and ground crew

- UAVs Evolution (UCAV)
- Tactical Transport Aircraft & Special Mission
 - C27-J
- Cutting Edge Technologies in structural components (i.e. B787)
- Regional Transport Aircraft (ATR)



Broad range of Space application



- Galileo satellite navigation system
- COSMO-SkyMed, one of the most innovative programmes in the field of Earth Observation for military and civil applications
- Copernicus, aimed at monitoring the environment and mitigating the effects of climate change

- Presence on the entire space value chain
 - Space Services
 - Space Manufacturing
 - Launchers and space propellers
- Space economy
 - Innovative programmes
 - Constellations of small satellites for Earth Observation
- Strong growth in services with vertical applications
 - i.e Precision agriculture



Customer Support & Training focusing on customer needs

FULL - SERVICE PROVIDER

New approach to customer support, mainly on training services, based on proprietary products

GLOBAL PARTNER

 New worldwide excellence standards for the customers and implementation of an integrated Global Network, supporting products of all the Divisions

TRAINING

 Worldwide helicopter training centers (Italy, United Kingdom, United States, Malaysia and authorized centers in the rest of the world)



Side by side with the customer during the entire life cycle of the product, with knowhow, technologies and skills

30//

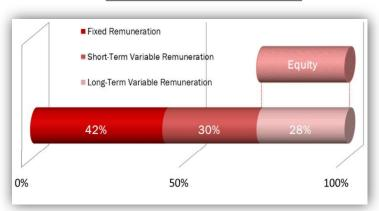


Balanced Remuneration Policy

Aligned with shareholders interests

- Clear link between pay and degree of achievement of targets
- Aligning the remuneration package with international market best practices
- Reducing risk-oriented behaviour
- Attracting / retaining resources regarded by the Company as key performers
- Complying with Transparency and Merit system behind Leonardo strategy
- Including Sustainability/ESG objectives, consistently with business strategy

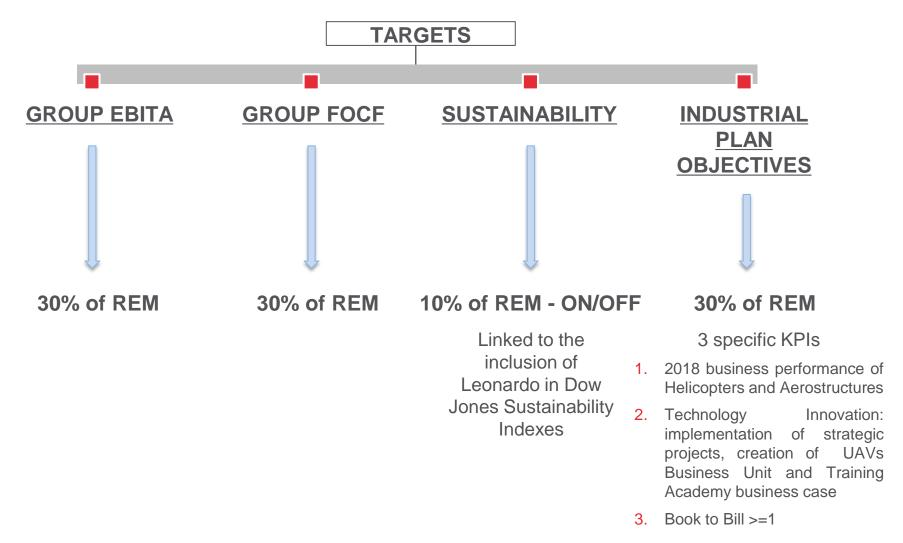
CEO REMUNERATION





CEO performance: Management by Objectives

MBO remuneration is paid in cash on a yearly basis





Remuneration scheme: Methodology



CLAW-BACK CLAUSE

- Provided for all the variable incentives assigned starting from 2014
- Leonardo is entitled to request repayment of the variable remuneration paid in the event of incorrect or misstated data



SEVERANCE

- If CEO appointment is:
 - revoked
 - terminated early
 - terminated by CEO with just cause
- ...he will receive the total remuneration (fixed and variable elements) as would have been until the natural expiry of the term of office (descending down to zero upon natural expiry)



TSR PEER GROUP (LTIP)

- Leonardo's performance will be measured in relation to a "peer group" selected on comparability
 - Aerospace and Defence companies
 - Industrial companies in the FTSE MIB



Long Term Incentive Plan (LTIP)

BENEFICIARIES

- Chief Executive Officer
- Executive directors, employees and/or associates with a decisive impact on the achievement of business results (210 people)

FREQUENCY

3 year cycles assigned yearly on a rolling basis

AWARD

- Max 53.6% € 500.000 CEO
- Max 140% of gross annual remuneration ESR

LOCK UP

1 year

VESTING PERIOD

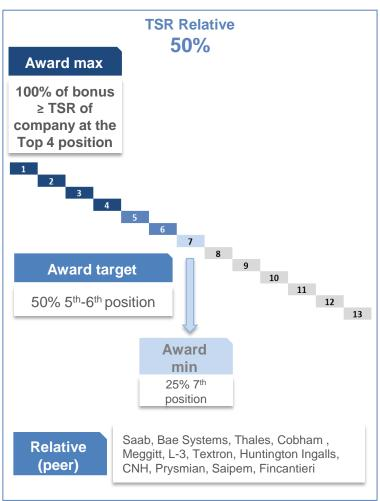
3 year

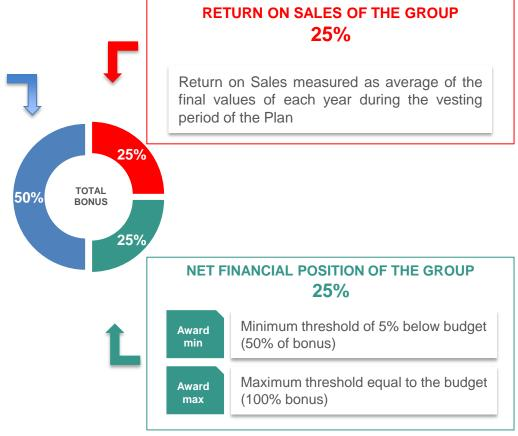
PAYOUT

- Shares only for Management, Key Management Personnel and other Top Executive
- Shares & Cash for other Beneficiaries (70% shares and 30% cash or vice versa)



LTIP Performance conditions







SAFE HARBOR STATEMENT

NOTE: Some of the statements included in this document are not historical facts but rather statements of future expectations, also related to future economic and financial performance, to be considered forward-looking statements. These forward-looking statements are based on Company's views and assumptions as of the date of the statements and involve known and unknown risks and uncertainties that could cause actual results, performance or events to differ materially from those expressed or implied in such statements. Given these uncertainties, you should not rely on forward-looking statements.

The following factors could affect our forward-looking statements: the ability to obtain or the timing of obtaining future government awards; the availability of government funding and customer requirements both domestically and internationally; changes in government or customer priorities due to programme reviews or revisions to strategic objectives (including changes in priorities to respond to terrorist threats or to improve homeland security); difficulties in developing and producing operationally advanced technology systems; the competitive environment; economic business and political conditions domestically and internationally; programme performance and the timing of contract payments; the timing and customer acceptance of product deliveries and launches; our ability to achieve or realise savings for our customers or ourselves through our global cost-cutting programme and other financial management programmes; and the outcome of contingencies (including completion of any acquisitions and divestitures, litigation and environmental remediation efforts).

These are only some of the numerous factors that may affect the forward-looking statements contained in this document.

The Company undertakes no obligation to revise or update forward-looking statements as a result of new information since these statements may no longer be accurate or timely.



Contacts

Raffaella Luglini Chief Stakeholder Officer raffaella.luglini@leonardocompany.com

Valeria Ricciotti

Head of Investor Relations & Credit Rating Agencies +39 06 32473.697 valeria.ricciotti@leonardocompany.com **Manuel Liotta**

Head of Sustainability +39 06 32473.666

manuel.liotta@leonardocompany.com

Investor Relations & Credit Rating Agencies +39 06 32473.512 ir@leonardocompany.com

www.leonardocompany.com

Leonardo Social Hub









